

ARIZONA DEPARTMENT OF CORRECTIONS, REHABILITATION AND REENTRY ato Assault, Solf Harm, & Mortality De

Inmate Assault, Self-Harm, & Mortality Data

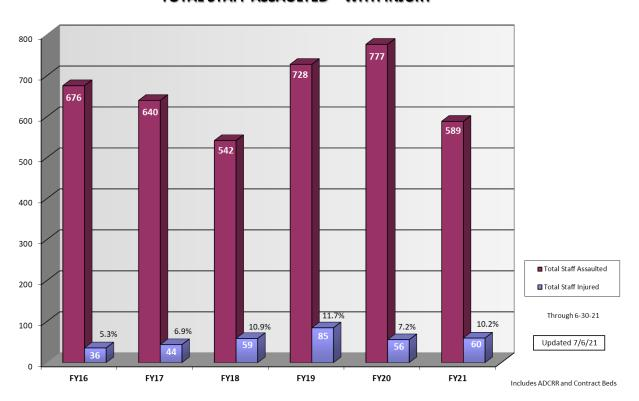
FY 2021 as of 6/30/2021

INMATE ASSAULTS ON STAFF

	FY12	FY13	FY14	FY15	FY16	FY17	FY18	FY19	FY20	FY21*
ADCRR Staff	343	335	412	433	637	601	517	697	752	568
**Contract Beds Staff	34	23	41	33	39	39	25	31	25	21
Totals	377	358	453	466	676	640	542	728	777	589

^{*}FY 2021 as of 6/30/2021

TOTAL STAFF ASSAULTED – WITH INJURY



^{**}Contract Beds represent the lowest custody level (minimum) and two medium security units.

INMATE ON STAFF ASSAULT CASE SUBMISSION AND DISPOSITION

FISCAL YEAR		FY12		FY13		FY14	I	FY15	- 1	FY16		FY17		FY18	- 1	FY19		Y20		FY21	TOTAL	TOTAL
Submitted for Prosecution		67		69		73		68		61		69		78		64		90		57	696	PERCENT
Convictions	61	91.0%	53	76.8%	62	84.9%	63	92.6%	48	78.7%	54	78.3%	62	79.5%	47	73.4%	32	35.6%	7	12.3%	489	70.3%
Indicted - Pending Disposition	0	0.0%	0	0.0%	0	0.0%	0	0.0%	0	0.0%	1	1.4%	0	0.0%	8	12.5%	32	35.6%	20	35.1%	61	8.8%
Declined/Dismissed	6	9.0%	16	23.2%	11	15.1%	5	7.4%	13	21.3%	14	20.3%	13	16.7%	7	10.9%	10	11.1%	2	3.5%	97	13.9%
Pending CA Decision	0	0.0%	0	0.0%	0	0.0%	0	0.0%	0	0.0%	0	0.0%	3	3.8%	2	3.1%	16	17.8%	28	49.1%	49	7.0%
TOTAL	67	100.0%	69	100.0%	73	100.0%	68	100.0%	61	100.0%	69	100.0%	78	100.0%	64	100.0%	90	100.0%	57	100.0%	696	100.0%

^{*}FY 2021 as of 6/30/2021

Includes ADCRR and Contract Beds

CA – County Attorney

Of the 489 convictions since FY 2012, 399 (82.0%) resulted in sentences to be served consecutively; and 79 (16.0%) resulted in sentences to be served concurrently; and 11 (2.0%) convictions not yet sentenced.

INMATE DISCIPLINARY ACTIONS RESULTING FROM STAFF ASSAULT

FY	Disc.	Assaults	Disc. Per Assault
2012	478	377	1.27
2013	428	358	1.20
2014	473	453	1.04
2015	550	466	1.18
2016	661	676	0.98
2017	521	640	0.81
2018	474	542	0.87
2019	554	728	0.76
2020	583	777	0.75
*2021	506	589	0.86
Total	5,228	5,606	0.93

^{*}FY 2021 as of 6/30/2021; does not include cases that are pending Includes ADCRR and Contract Beds

INMATE ON INMATE ASSAULTS AND FIGHTS

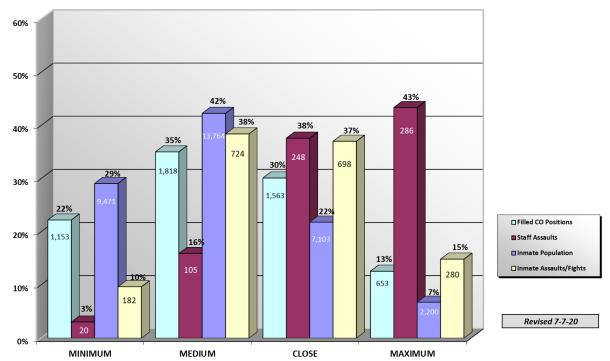
	FY13	FY14	FY15	FY16	FY17	FY18	FY19	FY20	FY21*
ADC	1,623	1,837	2,019	2,229	2,074	2,000	1,982	1,884	1,353
**Contract Beds	135	161	171	151	199	204	233	200	127
Totals	1,758	1,998	2,190	2,380	2,273	2,204	2,215	2,084	1,480

^{*}FY 2021 as of 6/30/2021

^{**}Contract Beds represent the lowest custody level (minimum) and two medium security units.

Population and Assault-Fight Comparison

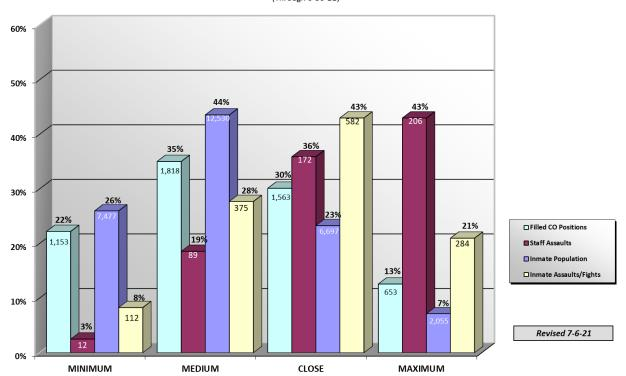
FY 2020



"Filled CO Positions" refers to ADCRR staff only; this graph excludes Contract Beds.

Population and Assault-Fight Comparison

FY 2021 (Through 6-30-21)



"Filled CO Positions" refers to ADCRR staff only; this graph excludes Contract Beds.

INMATE SELF-INJURIOUS BEHAVIOR AND SUICIDE ATTEMPTS

Because not all acts of inmate self-harm are suicide attempts, the Arizona Department of Corrections, Rehabilitation and Reentry (ADCRR) has adopted a new method of counting acts of inmate self-harm as of July 2018. This would include any level of lethality (superficial, moderate, serious, etc.) Based on a review by medical/mental health staff, these incidents will now be categorized as one of the following, based on the definitions below:

- Self-Injurious Behavior Any act of self-harm without the intention to end one's life.
- Suicide Attempt Any act of self-harm with the intention to end one's life.

This distinction will allow ADC to better understand these incidents and continue to refine prevention techniques. The table below displays the new content and format for this information moving forward.

	Self-Injurious Behavior							S	uicid	e Atte	mpt		Unknown	Suicide	TOTALS
	С	0/I	В	H/S	М	Total	C	0/1	В	H/S	М	Total			
FY19	1315	336	623	122	18	2414	51	48	7	61	5	172	0	7	2593
FY20	1257	313	668	148	13	2399	20	25	9	34	3	91	0	6	2496
FY21*															
Jul-20	140	19	43	13	3	218	2	1	0	4	0	7	0	0	225
August	127	38	79	17	0	261	1	1	0	6	0	8	0	2	271
September	73	56	57	7	2	195	1	1	1	4	0	7	0	2	204
October	58	15	35	6	3	117	2	0	0	1	0	3	0	0	120
November	65	20	45	5	2	137	0	1	0	3	0	4	0	0	141
December	86	9	40	5	0	140	4	1	0	0	0	5	0	0	145
January	76	22	47	15	0	160	3	1	1	2	0	7	0	2	169
February	49	16	17	8	0	90	0	0	0	1	0	1	0	1	92
March	48	12	32	10	0	102	1	0	0	3	0	4	0	0	106
April	57	11	36	7	2	113	1	0	0	3	0	4	0	1	118
May	36	7	22	2	1	68	0	0	0	1	0	1	0	1	70
June	35	14	31	3	0	83	0	0	0	1	0	1	0	1	85
TOTALS	850	239	484	98	13	1684	15	6	2	29	0	52	0	10	1746

^{*}FY 2021 Data collected as of 6/30/2021

Includes ADCRR and Contract Beds

INMATE DEATHS BY YEAR AND CAUSE

TYPE	FY 10	FY 11	FY 12	FY 13	FY 14	FY 15	FY 16	FY 17	FY 18	FY 19	FY 20	FY 21*	Total
Natural Causes	67	64	71	66	91	82	102	107	105	93	128	134	1110
Suicide	10	13	6	7	8	6	6	8	7	7	6	10	94
Accidental	4	5	7	7	3	6	11	15	12	17	8	7	102
Homicide	5	4	3	3	3	5	6	6	11	2	3	2	53
TOTAL	86	86	87	83	105	99	125	136	135	119	145	153	1,359
ADP	40,458	40,226	40,011	40,048	41,084	42,132	42,902	42,428	42,113	42,074	42,105	**35,954	

^{*}FY 2021 as of 6/30/2021

Cause of death figures are subject to change based on official medical examiner reports, which may be issued in a subsequent month

C - Cutting/Burning/Biting: Inflicting cuts, burns, or bites to the skin surface.

O/I - Overdose/Ingestion/Insertion: Ingesting, inserting of substances (drugs/medications/non-edible items, etc.) or foreign bodies.

B - Blunt Force: Hitting self, head banging, kicking, jumping, etc.

H/S - Hanging/Strangulation: Restricting/blocking, or limiting the breathing function/ability.

M - Miscellaneous: Other methods not otherwise captured in the above definitions.

Includes ADCRR and Contract Beds

^{**} Actual inmate population as of 6/30/2021 ADP – Average Daily Population (for Fiscal Year)