APRIL 2021 APRIL 2021

INMATE PROGRAMS

ADCRR assesses recidivism risk and programming needs during intake. Assessment results, along with sentence structure, are used to prioritize inmate programmatic goals and placement.

These figures represent a snapshot in time and do not include inmates who have already completed the programs.

Program Enrollment	Sub-Total	TOTAL
ADCRR Education		6,160
Functional Literacy	3,345	
High School Equivalency	2,163	
Special Education	76	
Career & Technical Education	576	
Tablet Based College		1,056
Addiction Treatment *		703
Sex Offender Treatment		187
Self-Improvement		1,933
Work Programs		18,294
Arizona Correctional Industries		
 Labor Contracts 	599	
 Owned & Operated 	636	
Intergovernmental Agreements	402	
Work Incentive Pay Program	16,657	

Total Program Enrollments ** 28,333

INMATE CONTRIBUTIONS / REPARATIONS

AZ COMMUNITY LABOR	This Month	FY YTD
Fire Crew Hours	0	17,698
Public Sector Work Crew Hours	7,039	27,566
ADOT Crews Hours	542	5,244
AZ CRIME VICTIMS		
Court Ordered Restitution Collected	\$203,171	\$1,810,410
Victims' Compensation Collected	\$4,998	\$27,488
Victim Notifications of Release	288	2,400

INMATE HEALTH SERVICES

Hospital Admissions		166
Inmates With: HIV228	Active TB0	Hepatitis C6,795
Inmates Requiring Ongoin	g Mental Health	Services10,175

INMATE CONDUCT / INMATE GRIEVANCES

Inmate / Inmate Assaults24	Inmate Grievances312
Inmate / Staff Assaults34	

OFFENSE US Citizens Crim. Aliens TOTAL Arean 132 3 135

OFFENSE	US Citizens Ci	rim. Aliens	TOTAL	%	
Arson	132	3	135	0.4%	
Assault	4,847	226	5,073	13.9%	
Auto Theft	1,771	28	1,799	4.9%	
Burglary/Criminal Trespass	2,135	44	2,179	6.0%	
Child/Adult Abuse	268	10	278	0.8%	
Child Molestation	1,261	283	1,544	4.2%	
Criminal Damage	133	5	138	0.4%	
Domestic Violence	130	2	132	0.4%	
Drug Possession (All)	2,305	42	2,347	6.4%	
Marijuana Only	57	3	60	0.2%	
Drug Sales/Trafficking	3,617	624	4,241	11.6%	
DUI	1,037	84	1,121	3.1%	
Escape	122	2	124	0.3%	
Forgery	252	2	254	0.7%	
Fraud	211	5	216	0.6%	
Identity Theft	322	4	326	0.9%	
Kidnapping	1,065	181	1,246	3.4%	
Manslaughter/Neg. Homicide	655	79	734	2.0%	
Murder	2,884	370	3,254	8.9%	
Other	1,510	71	1,581	4.3%	
Rape/Sexual Assault	472	62	534	1.5%	
Robbery	3,232	146	3,378	9.2%	
Sex Offense	2,677	304	2,981	8.2%	
Theft	686	5	691	1.9%	
Trafficking in Stolen Property	493	5	498	1.4%	
Weapons Offense	1,668	37	1,705	4.7%	
TOTAL	33,942	2,627	36,569	100.0%	
%	92.8%	7.2%		100.0%	
INMATE CRIMINAL HISTORY					

INMATE CRIMINAL HISTORY

	US Citizens Crim. Aliens		TOTAL	<u>%</u>
Violent Offenders *	23,257	1,799	25,056	68.5%
· Current	19,116	1,740	20,856	57.0%
· Historical	4,141	59	4,200	11.5%
Non-Violent Offenders	10,685	828	11,513	31.5%
TOTAL	33,942	2,627	36,569	100.0%

^{*} Total Violent Offenders; includes offenders of a non-violent statute who have used a weapon or caused an injury

	US Citizens Ci	rim. Aliens	TOTAL	%
Prior ADCRR Prison Term	18,151	398	18,549	50.7%
First ADCRR Prison Term	15,791	2,229	18,020	49.3%
TOTAL	33,942	2,627	36,569	100.0%

The Arizona Department of Corrections Rehabilitation and Reentry

David Shinn, Director

CORRECTIONS AT A GLANCE



APRIL 2021

This report contains preliminary statistics as of the end of the month. Changes/updates will be posted on the ADCRR website Please refer to the online reports for the most current data.

For further information, contact:

Arizona Department of Corrections Rehabilitation and Reentry 1601 West Jefferson Street Phoenix, Arizona 85007 602-542-5497

https://corrections.az.gov/

This document is available in alternative formats by contacting Central Office Public Access at: 602-542-5886

5/10/2021

^{*}Seventy-eight percent of inmates assessed at intake have significant substance abuse histories.

^{**}Inmates may be enrolled in more than one program.

ADCRR CENSUS

*OP CAP: Operating Capacity Beds = Rated Beds + Temporary Beds

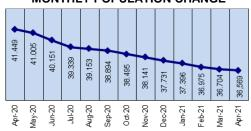
FACILITY	RATED	TEMP	OP CAP*	POP
MALE - STATE				
ASPC-Douglas	1,805	343	2,148	1,784
ASPC-Eyman	3,984	1,793	5,777	5,176
ASPC-Florence	3,284	697	3,981	2,723
ASPC-Phoenix	552	168	720	617
ASPC-Lewis	5,093	870	5,963	4,483
ASPC-Safford	1,453	416	1,869	1,137
ASPC-Tucson	4,600	509	5,109	4,657
ASPC-Winslow	1,626	216	1,842	1,155
ASPC-Yuma	4,350	420	4,770	4,116
STATE TOTAL	26,747	5,432	32,179	25,848
PRIVATE TOTAL	7,900	662	8,562	7,232
MALE - TOTAL	34,647	6,094	40,741	33,080
FEMALE - STATE				
ASPC-Douglas	100	0	100	0
ASPC-Lewis	11	0	11	1
ASPC-Perryville	4,214	141	4,355	3,488
FEMALE -TOTAL	4,325	141	4,466	3,489
PRISON TOTAL	38,972	6,235	45,207	36,569
COMMUNITY SUPERVI	SION OFFE	NDERS		5,099
ADCRR TOTAL				41,668

INMATE BED CAPACITY & POPULATION DETAIL

CATEGORY	MALE	FEMALE	TOTAL
Operating Capacity Beds	40,741	4,466	45,207
Inmate Population	33,080	3,489	36,569
Bed Surplus / (Deficit)	7,661	977	8,638
Month's Admissions	953	150	1,103
Month's Releases	1,056	182	1,238
Month's Growth	(103)	(32)	(135)

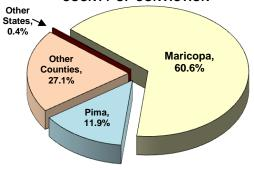
(°Releasees Served an Average of 33 months)

MONTHLY POPULATION CHANGE



Snap-shot of Population on Last Day of Each Month

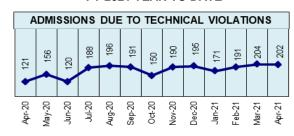
COMMITTED POPULATION BY COUNTY OF CONVICTION



ADCRR HAS ADMITTED 9.401 INMATES FY 2021 YEAR TO DATE



ADCRR HAS RELEASED 12,983 INMATES FY 2021 YEAR TO DATE



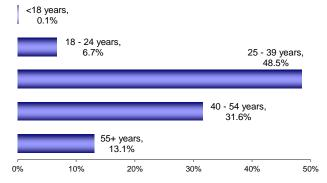
SPECIAL POPULATION GROUPS

SENTENCE TYPE	MALE	FEMALE	IOIAL		
Death Row	112	3	115		
Minors	35	1	36		
Veterans	1,934	23	1,957		
CITIZENCIUS / CENDES DICTRIBUTION					

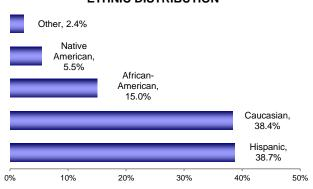
CITIZENSHIP / GENDER DISTRIBUTION

	MALE	FEMALE	TOTAL	%
US Citizens	30,546	3,396	33,942	92.8%
Crim Aliens	2,534	93	2,627	7.2%
TOTAL	33,080	3,489	36,569	100.0%
%	90.5%	9.5%		100.0%

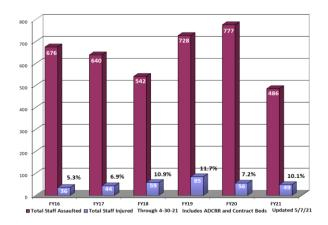
AGE DISTRIBUTION



ETHNIC DISTRIBUTION



TOTAL STAFF ASSAULTED - WITH INJURY



ADCRR CONSTITUENT CONTACTS	1,463
ADCRR PERSONNEL ON MILITARY LEAVE	93
ADCRR PERSONNEL ON MILITARY STANDBY	55