AUGUST 2021

INMATE PROGRAMS

ADCRR assesses recidivism risk and programming needs during intake. Assessment results, along with sentence structure are used to prioritize inmate programmatic goals and placement.

These figures represent a snapshot in time and do not include inmates who have already completed the programs.

Program Enrollment	Sub-Total	TOTAL
ADCRR Education		4,181
Functional Literacy	1,388	
High School Equivalency	1,809	
Special Education	67	
Career & Technical Education	917	
Tablet Based College		1,086
Addiction Treatment *		627
Sex Offender Treatment		206
Self-Improvement		2,093
Work Programs		18,403
Arizona Correctional Industries		
 Labor Contracts 	855	
 Owned & Operated 	641	
Intergovernmental Agreements	1,189	
Work Incentive Pay Program	15,718	

Total Program Enrollments **

*Seventy-eight percent of inmates assessed at intake have significant substance abuse histories.

INMATE CONTRIBUTIONS / REPARATIONS

26,596

AZ COMMUNITY LABOR	This Month	FY YTD
Fire Crew Hours	16,609	32,730
Public Sector Work Crew Hours	45,621	68,157
ADOT Crews Hours	4,417	7,910
AZ CRIME VICTIMS		
Court Ordered Restitution Collected	\$200,156	\$370,325
Victims' Compensation Collected	\$9,333	\$15,483
Victim Notifications of Release	90	183

INMATE HEALTH SERVICES

Hospital Admissions		111
Inmates With: HIV226	Active TB1	Hepatitis C6,496
Inmates Requiring Ongoin	g Mental Health	Services9,922

INMATE CONDUCT / INMATE GRIEVANCES

Inmate / Inmate Assaults24	Inmate Grievances289
Inmate / Staff Assaults41	

AUGUST 2021

INMATE COMMITMENT OFFENSES

INMATE COMMITMENT OFFENSES				
OFFENSE	US Citizens Cri	m. Aliens	TOTAL	%
Arson	129	4	133	0.4%
Assault	4,621	216	4,837	13.6%
Auto Theft	1,780	26	1,806	5.1%
Burglary/Criminal Trespass	2,026	43	2,069	5.8%
Child/Adult Abuse	273	9	282	0.8%
Child Molestation	1,245	284	1,529	4.3%
Criminal Damage	124	5	129	0.4%
Domestic Violence	129	2	131	0.4%
Drug Possession (All)	2,064	40	2,104	5.9%
Marijuana Only	39	2	41	0.1%
Drug Sales/Trafficking	3,552	559	4,111	11.6%
DUI	1,012	89	1,101	3.1%
Escape	113	1	114	0.3%
Forgery	241	1	242	0.7%
Fraud	197	5	202	0.6%
Identity Theft	305	5	310	0.9%
Kidnapping	1,064	181	1,245	3.5%
Manslaughter/Neg. Homicide	641	75	716	2.0%
Murder	2,869	368	3,237	9.1%
Other	1,448	74	1,522	4.3%
Rape/Sexual Assault	468	61	529	1.5%
Robbery	3,153	141	3,294	9.3%
Sex Offense	2,663	307	2,970	8.4%
Theft	646	7	653	1.8%
Trafficking in Stolen Property	466	6	472	1.3%
Weapons Offense	1,675	35	1,710	4.8%
TOTAL	32,943	2,546	35,489	100.0%
%	92.8%	7.2%		100.0%
INMATE C	RIMINAL HIS	STORY		
·	US Citizens Cri	im. Aliens	TOTAL	%
Violent Offenders *	22,826	1,777	24,603	69.3%

	US Citizens Crim. Aliens		TOTAL	<u>%</u>
Violent Offenders *	22,826	1,777	24,603	69.3%
· Current	18,880	1,722	20,602	58.1%
· Historical	3,946	55	4,001	11.3%
Non-Violent Offenders	10,117	769	10,886	30.7%
TOTAL	32,943	2,546	35,489	100.0%

^{*} Total Violent Offenders; includes offenders of a non-violent statute who have used a weapon or caused an injury

	US Citizens Crim. Aliens		TOTAL	%
Prior ADCRR Prison Term	17,596	402	17,998	50.7%
First ADCRR Prison Term	15,347	2,144	17,491	49.3%
TOTAL	32,943	2,546	35,489	100.0%

The Arizona Department of Corrections Rehabilitation and Reentry

David Shinn, Director

CORRECTIONS AT A GLANCE



AUGUST 2021

This report contains preliminary statistics as of the end of the month. Changes/updates will be posted on the ADCRR website Please refer to the online reports for the most current data.

For further information, contact:

Arizona Department of Corrections Rehabilitation and Reentry 1601 West Jefferson Street Phoenix, Arizona 85007 602-542-5497

https://corrections.az.gov/

This document is available in alternative formats by contacting Central Office Public Access at: 602-542-5886

^{**}Inmates may be enrolled in more than one program.

ADCRR CENSUS

*OP CAP: Operating Capacity Beds = Rated Beds + Temporary Beds

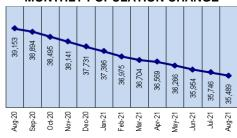
FACILITY	RATED	TEMP	OP CAP*	POP
MALE - STATE				
ASPC-Douglas	1,805	343	2,148	1,572
ASPC-Eyman	3,984	1,793	5,777	5,226
ASPC-Florence	3,284	697	3,981	2,582
ASPC-Phoenix	552	168	720	465
ASPC-Lewis	5,093	870	5,963	4,439
ASPC-Safford	1,453	416	1,869	1,056
ASPC-Tucson	4,600	516	5,116	4,394
ASPC-Winslow	1,626	216	1,842	1,464
ASPC-Yuma	4,350	420	4,770	3,528
STATE TOTAL	26,747	5,439	32,186	24,726
PRIVATE TOTAL	7,900	662	8,562	7,456
MALE - TOTAL	34,647	6,101	40,748	32,182
FEMALE - STATE				
ASPC-Douglas	100	0	100	0
ASPC-Lewis	11	0	11	1
ASPC-Perryville	4,214	141	4,355	3,306
FEMALE -TOTAL	4,325	141	4,466	3,307
PRISON TOTAL	38,972	6,242	45,214	35,489
COMMUNITY SUPERVISION OFFENDERS				
ADCRR TOTAL		_		40,569

INMATE BED CAPACITY & POPULATION DETAIL

CATEGORY	MALE	FEMALE	TOTAL
Operating Capacity Beds	40,748	4,466	45,214
Inmate Population	32,182	3,307	35,489
Bed Surplus / (Deficit)	8,566	1,159	9,725
Month's Admissions	924	125	1,049
Month's Releases	1,136	170	1,306
Month's Growth	(212)	(45)	(257)

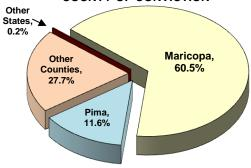
(°Releasees Served an Average of 35 months)

MONTHLY POPULATION CHANGE



Snap-shot of Population on Last Day of Each Month

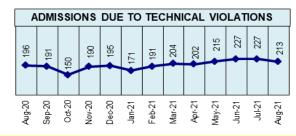
COMMITTED POPULATION BY COUNTY OF CONVICTION



ADCRR HAS ADMITTED 2,107 INMATES FY 2022 YEAR TO DATE



ADCRR HAS RELEASED 2,573 INMATES FY 2022 YEAR TO DATE



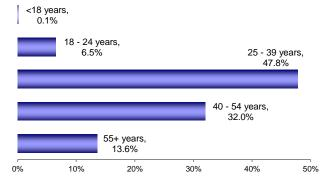
SPECIAL POPULATION GROUPS

SENTENCE TYPE	MALE	FEMALE	TOTAL
Death Row	111	3	114
Minors	22	1	23
Veterans	1,853	18	1,871

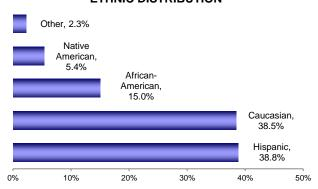
CITIZENSHIP / GENDER DISTRIBUTION

	MALE	FEMALE	TOTAL	%
US Citizens	29,727	3,216	32,943	92.8%
Crim Aliens	2,455	91	2,546	7.2%
TOTAL	32,182	3,307	35,489	100.0%
%	90.7%	9.3%		100.0%

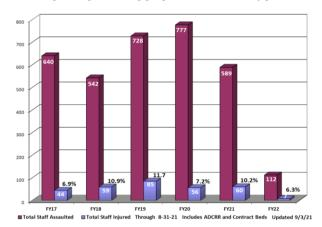
AGE DISTRIBUTION



ETHNIC DISTRIBUTION



TOTAL STAFF ASSAULTED - WITH INJURY



ADCRR CONSTITUENT CONTACTS	1,790
ADCRR PERSONNEL ON MILITARY LEAVE	96
ADCRR PERSONNEL ON MILITARY STANDBY	56