DECEMBER 2021 DECEMBER 2021

INMATE PROGRAMS

ADCRR assesses recidivism risk and programming needs during intake. Assessment results, along with sentence structure are used to prioritize inmate programmatic goals and placement.

These figures represent a snapshot in time and do not include inmates who have already completed the programs.

Program Enrollment	Sub-Total	TOTAL
ADCRR Education		3,536
Functional Literacy	777	
High School Equivalency	1,804	
Special Education	53	
Career & Technical Education	902	
Tablet Based College		671
Addiction Treatment *		795
Sex Offender Treatment		234
Self-Improvement		1,764
Work Programs		17,927
Arizona Correctional Industries		
 Labor Contracts 	974	
 Owned & Operated 	654	
Intergovernmental Agreements	1,111	
Work Incentive Pay Program	15,188	

Total Program Enrollments ** 24,927

INMATE CONTRIBUTIONS / REPARATIONS

AZ COMMUNITY LABOR	This Month	FY YTD
Fire Crew Hours	15,326	97,105
Public Sector Work Crew Hours	69,184	382,367
ADOT Crews Hours	10,018	54,251
AZ CRIME VICTIMS		
Court Ordered Restitution Collected	\$166,774	\$1,033,705
Victims' Compensation Collected	\$9,642	\$58,959
Victim Notifications of Release	83	530

INMATE HEALTH SERVICES

Hospital Admissions		109
Inmates With: HIV219	Active TB0	Hepatitis C5,292
Inmates Requiring Ongoing	g Mental Health	Services8,727

INMATE CONDUCT / INMATE GRIEVANCES

Inmate / Inmate Assaults15	Inmate Grievances203
Inmate / Staff Assaults 35	

INMATE COMMITMENT OFFENSES

INMATE COMMITMENT OFFENSES					
OFFENSE (JS Citizens (Crim. Aliens	TOTAL	%	
Arson	138	5	143	0.4%	
Assault	4,415	192	4,607	13.6%	
Auto Theft	1,702	27	1,729	5.1%	
Burglary/Criminal Trespass	1,858	42	1,900	5.6%	
Child/Adult Abuse	262	13	275	0.8%	
Child Molestation	1,216	279	1,495	4.4%	
Criminal Damage	120	4	124	0.4%	
Domestic Violence	109	2	111	0.3%	
Drug Possession (All)	1,720	30	1,750	5.2%	
Marijuana Only	30	2	32	0.1%	
Drug Sales/Trafficking	3,434	515	3,949	11.7%	
DUI	891	81	972	2.9%	
Escape	115	1	116	0.3%	
Forgery	212	-	212	0.6%	
Fraud	183	3	186	0.5%	
Identity Theft	267	5	272	0.8%	
Kidnapping	1,075	172	1,247	3.7%	
Manslaughter/Neg. Homicide	658	70	728	2.2%	
Murder	2,933	362	3,295	9.7%	
Other	1,349	73	1,422	4.2%	
Rape/Sexual Assault	482	59	541	1.6%	
Robbery	3,055	137	3,192	9.4%	
Sex Offense	2,621	302	2,923	8.6%	
Theft	562	7	569	1.7%	
Trafficking in Stolen Property	417	5	422	1.2%	
Weapons Offense	1,611	32	1,643	4.9%	
TOTAL	31,435	2,420	33,855	100.0%	
%	92.9%	7.1%		100.0%	
INMATE CRIMINAL HISTORY					
	110 0111	O-1 A11	TOTAL	0/	

	US Citizens Crim. Aliens		TOTAL	<u>%</u>	
Violent Offenders *	22,237	1,722	23,959	70.8%	
· Current	18,662	1,666	20,328	60.0%	
· Historical	3,575	56	3,631	10.7%	
Non-Violent Offenders	9,198	698	9,896	29.2%	
TOTAL	31,435	2,420	33,855	100.0%	

^{*} Total Violent Offenders; includes offenders of a non-violent statute who have used a weapon or caused an injury

	US Citizens Cr	im. Aliens	TOTAL	%
Prior ADCRR Prison Term	16,674	383	17,057	50.4%
First ADCRR Prison Term	14,761	2,037	16,798	49.6%
TOTAL	31,435	2,420	33,855	100.0%

The Arizona Department of Corrections Rehabilitation and Reentry

David Shinn, Director

CORRECTIONS AT A GLANCE



DECEMBER 2021

This report contains preliminary statistics as of the end of the month. Changes/updates will be posted on the ADCRR website Please refer to the online reports for the most current data.

For further information, contact:

Arizona Department of Corrections Rehabilitation and Reentry 1601 West Jefferson Street Phoenix, Arizona 85007 602-542-5497

https://corrections.az.gov/

This document is available in alternative formats by contacting Central Office Public Access at: 602-542-5886

^{*}Seventy-eight percent of inmates assessed at intake have significant substance abuse histories.

^{**}Inmates may be enrolled in more than one program.

ADCRR CENSUS

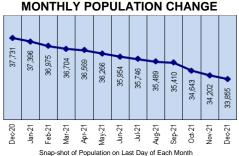
*OP CAP: Operating Capacity Beds = Rated Beds + Temporary Beds

or or it. Operating Capacity Bodo - Nation Bodo i Temperary Bodo				
FACILITY	RATED	TEMP	OP CAP*	POP
MALE - STATE				
ASPC-Douglas	1,805	343	2,148	1,280
ASPC-Eyman	3,984	1,833	5,817	5,351
ASPC-Florence	3,284	697	3,981	2,052
ASPC-Phoenix	552	180	732	549
ASPC-Lewis	5,093	870	5,963	4,616
ASPC-Safford	1,453	416	1,869	842
ASPC-Tucson	4,600	516	5,116	4,463
ASPC-Winslow	1,626	216	1,842	1,383
ASPC-Yuma	4,350	420	4,770	2,838
STATE TOTAL	26,747	5,491	32,238	23,374
PRIVATE TOTAL	7,900	662	8,562	7,367
MALE - TOTAL	34,647	6,153	40,800	30,741
FEMALE - STATE				
ASPC-Douglas	100	0	100	0
ASPC-Lewis	11	0	11	1
ASPC-Perryville	4,214	141	4,355	3,113
FEMALE -TOTAL	4,325	141	4,466	3,114
PRISON TOTAL	38,972	6,294	45,266	33,855
COMMUNITY SUPERVI	SION OFFE	NDERS		5,507
ADCRR TOTAL				39.362

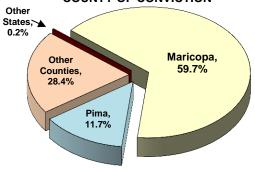
INMATE BED CAPACITY & POPULATION DETAIL

CATEGORY	MALE	FEMALE	TOTAL
Operating Capacity Beds	40,800	4,466	45,266
Inmate Population	30,741	3,114	33,855
Bed Surplus / (Deficit)	10,059	1,352	11,411
Month's Admissions	799	118	917
Month's Releases	1,106	158	1,264
Month's Growth	(307)	(40)	(347)

(*Releasees Served an Average of 34 months)



COMMITTED POPULATION BY COUNTY OF CONVICTION



ADCRR HAS ADMITTED 5,917 INMATES FY 2022 YEAR TO DATE



ADCRR HAS RELEASED 8,017 INMATES FY 2022 YEAR TO DATE



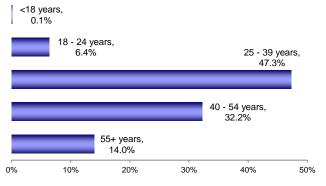
SPECIAL POPULATION GROUPS

SENTENCE TYPE	MALE	FEMALE	TOTAL
Death Row	109	3	112
Minors	16	1	17
Veterans	1,796	16	1,812

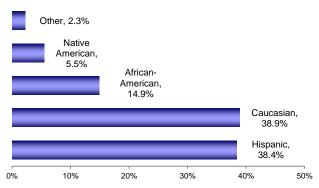
CITIZENSHIP / GENDER DISTRIBUTION

	MALE	FEMALE	TOTAL	%
US Citizens	28,397	3,038	31,435	92.9%
Crim Aliens	2,344	76	2,420	7.1%
TOTAL	30,741	3,114	33,855	100.0%
%	90.8%	9.2%		100.0%

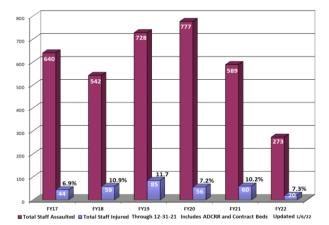
AGE DISTRIBUTION



ETHNIC DISTRIBUTION



TOTAL STAFF ASSAULTED - WITH INJURY



ADCRR CONSTITUENT CONTACTS 1.667 ADCRR PERSONNEL ON MILITARY LEAVE 81 ADCRR PERSONNEL ON MILITARY STANDBY 61