FEBRUARY 2021

INMATE PROGRAMS

ADCRR assesses the recidivism risk and programming needs of each inmate during intake. Assessment results, along with sentence structure, are used to prioritize inmate programmatic goals and placement. These figures represent a snapshot in time and do not include inmates who have already completed the programs.

Program Enrollment	Sub-Total	TOTAL
ADCRR Education		5,114
Functional Literacy	2,713	
High School Equivalency	1,908	
Special Education	86	
Career & Technical Education	407	
Addiction Treatment *		798
Sex Offender Treatment		162
Self-Improvement		1,975
Work Programs		18,341
Arizona Correctional Industries		
 Labor Contracts 	566	
 Owned & Operated 	616	
Intergovernmental Agreements	375	
Work Incentive Pay Program	16,784	

Total Program Enrollments **

* Seventy-eight percent of inmates assessed at intake have significant substance abuse histories.

INMATE CONTRIBUTIONS / REPARATIONS

26,390

AZ COMMUNITY LABOR	This Month	FY YTD
Fire Crew Hours	1,312	17,698
Public Sector Work Crew Hours	7,376	19,367
ADOT Crews Hours	486	3,710
AZ CRIME VICTIMS		
Court Ordered Restitution Collected	\$159,790	\$1,406,079
Victims' Compensation Collected	\$2,065	\$19,438
Victim Notifications of Release	214	1,852

INMATE HEALTH SERVICES

Hospital Admissions			121
Inmates With: HIV327	Active TB0	Hepatitis	C6,888
Inmates Requiring Ongoing	g Mental Health	Services	10,320

INMATE CONDUCT / INMATE GRIEVANCES

Inmate / Inmate Assaults	nmate / Inmate Assaults24		es247	
Inmate / Staff Assaults	26			

FEBRUARY 2021

INMATE COMMITMENT OFFENSES

OFFENSE US Citizens Crim. Aliens TOTAL %					
Arson	130	3	133	0.4%	
Assault	4,867	220	5,087	13.8%	
Auto Theft	1,791	30	1,821	4.9%	
Burglary/Criminal Trespass	2,154	45	2,199	5.9%	
Child/Adult Abuse	267	10	277	0.7%	
Child Molestation	1,267	283	1,550	4.2%	
Criminal Damage	143	5	148	0.4%	
Domestic Violence	142	2	144	0.4%	
Drug Possession (All)	2,473	51	2,524	6.8%	
Marijuana Only	66	4	70	0.2%	
Drug Sales/Trafficking	3,658	636	4,294	11.6%	
DUI	1,041	87	1,128	3.1%	
Escape	124	2	126	0.3%	
Forgery	269	2	271	0.7%	
Fraud	215	6	221	0.6%	
Identity Theft	328	5	333	0.9%	
Kidnapping	1,060	183	1,243	3.4%	
Manslaughter/Neg. Homicide	655	82	737	2.0%	
Murder	2,893	371	3,264	8.8%	
Other	1,522	75	1,597	4.3%	
Rape/Sexual Assault	474	61	535	1.4%	
Robbery	3,245	143	3,388	9.2%	
Sex Offense	2,655	305	2,960	8.0%	
Theft	708	6	714	1.9%	
Trafficking in Stolen Property	502	5	507	1.4%	
Weapons Offense	1,660	44	1,704	4.6%	
TOTAL	34,309	2,666	36,975	100.0%	
%	92.8%	7.2%		100.0%	
INMATE CRIMINAL HISTORY					

	US CILIZERIS CI	III. Allens	TOTAL	70
Violent Offenders *	23,326	1,803	25,129	68.0%
· Current	19,243	1,752	20,995	56.8%
· Historical	4,083	51	4,134	11.2%
Non-Violent Offenders	10,983	863	11,846	32.0%
TOTAL	34,309	2,666	36,975	100.0%

LIS Citizone Crim Alione TOTAL

^{*} Total Violent Offenders; includes offenders of a non-violent statute who have used a weapon or caused an injury

	US Citizens Cr	im. Aliens	TOTAL	%
Prior ADCRR Prison Term	18,352	396	18,748	50.7%
First ADCRR Prison Term	15,957	2,270	18,227	49.3%
TOTAL	34,309	2,666	36,975	100.0%

The Arizona Department of Corrections Rehabilitation and Reentry

David Shinn, Director

CORRECTIONS AT A





FEBRUARY 2021

This report contains preliminary statistics as of the end of the month. Changes/updates will be posted on the ADCRR website Please refer to the online reports for the most current data.

For further information, contact:

Arizona Department of Corrections Rehabilitation and Reentry 1601 West Jefferson Street Phoenix, Arizona 85007 602-542-5497

https://corrections.az.gov/

This document is available in alternative formats by contacting Central Office Public Access at: 602-542-5886

^{**} Inmates may be enrolled in more than one program.

ADCRR CENSUS

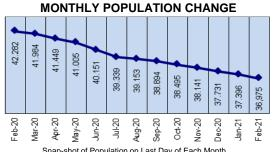
*OP CAP: Operating Capacity Beds = Rated Beds + Temporary Beds

FACILITY	RATED	TEMP	OP CAP*	POP	
MALE - STATE					
ASPC-Douglas	1,805	343	2,148	1,884	
ASPC-Eyman	3,984	1,793	5,777	5,297	
ASPC-Florence	3,284	697	3,981	2,741	
ASPC-Phoenix	552	168	720	523	
ASPC-Lewis	5,093	870	5,963	4,601	
ASPC-Safford	1,453	416	1,869	1,336	
ASPC-Tucson	4,600	509	5,109	4,723	
ASPC-Winslow	1,626	216	1,842	1,133	
ASPC-Yuma	4,350	420	4,770	4,254	
STATE TOTAL	26,747	5,432	32,179	26,492	
PRIVATE TOTAL	7,900	662	8,562	6,923	
MALE - TOTAL	34,647	6,094	40,741	33,415	
FEMALE - STATE					
ASPC-Douglas	100	0	100	77	
ASPC-Lewis	11	0	11	1	
ASPC-Perryville	4,214	141	4,355	3,482	
FEMALE -TOTAL	4,325	141	4,466	3,560	
PRISON TOTAL	38,972	6,235	45,207	36,975	
COMMUNITY SUPERVISION OFFENDERS					
ADCRR TOTAL	ADCRR TOTAL				

INMATE BED CAPACITY & POPULATION DETAIL

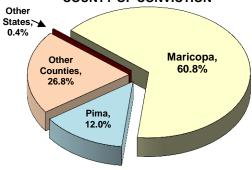
CATEGORY	MALE	FEMALE	TOTAL
Operating Capacity Beds	40,741	4,466	45,207
Inmate Population	33,415	3,560	36,975
Bed Surplus / (Deficit)	7,326	906	8,232
Month's Admissions	726	138	864
Month's Releases	1,120	165	1,285
Month's Growth	(394)	(27)	(421)

(°Releasees Served an Average of 33 months)



Snap-shot of Population on Last Day of Each Month

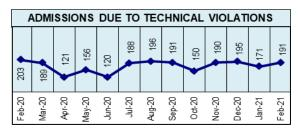
COMMITTED POPULATION BY COUNTY OF CONVICTION



ADCRR HAS ADMITTED 7,246 INMATES FY 2021 YEAR TO DATE



ADCRR HAS RELEASED 10,422 INMATES FY 2021 YEAR TO DATE



SPECIAL POPULATION GROUPS

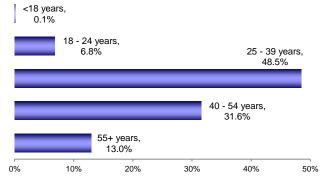
OFFITENOE TYPE

SENTENCE TYPE	MALE	FEMALE	TOTAL
Death Row	112	3	115
Minors	37	1	38
Veterans	1,991	23	2,014
OUTSTENDING (OFFICE DIOTRIPLITION			

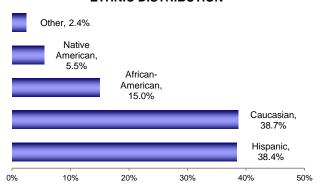
CITIZENSHIP / GENDER DISTRIBUTION

	MALE	FEMALE	TOTAL	%
US Citizens	30,849	3,460	34,309	92.8%
Crim Aliens	2,566	100	2,666	7.2%
TOTAL	33,415	3,560	36,975	100.0%
%	90.4%	9.6%		100.0%

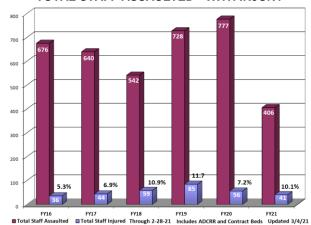
AGE DISTRIBUTION



ETHNIC DISTRIBUTION



TOTAL STAFF ASSAULTED - WITH INJURY



ADCRR CONSTITUENT CONTACTS	1,228
ADCRR PERSONNEL ON MILITARY LEAVE	91
ADCRR PERSONNEL ON MILITARY STANDBY	55