## JULY 2021

## INMATE PROGRAMS

ADCRR assesses recidivism risk and programming needs during intake. Assessment results, along with sentence structure are used to prioritize inmate programmatic goals and placement. These figures represent a snapshot in time and do not include

inmates who have already completed the programs.

Program Enrollment	Sub-Total	TOTAL
ADCRR Education		3,782
Functional Literacy	1,098	
High School Equivalency	1,868	
Special Education	65	
Career & Technical Education	751	
Tablet Based College		1,011
Addiction Treatment *		756
Sex Offender Treatment		178
Self-Improvement		1,837
Work Programs		18,317
Arizona Correctional Industries		
Labor Contracts	855	
<ul> <li>Owned &amp; Operated</li> </ul>	641	
Intergovernmental Agreements	970	
Work Incentive Pay Program	15,851	
Total Program Enrollments **		25,881

\*Seventy-eight percent of inmates assessed at intake have significant substance abuse histories.

\*\*Inmates may be enrolled in more than one program.

## **INMATE CONTRIBUTIONS / REPARATIONS**

AZ COMMUNITY LABOR	This Month	FY YTD
Fire Crew Hours	16,121	16,121
Public Sector Work Crew Hours	22,536	22,536
ADOT Crews Hours	3,493	3,493
AZ CRIME VICTIMS		
Court Ordered Restitution Collected	\$170,169	\$170,169
Victims' Compensation Collected	\$6,150	\$6,150
Victim Notifications of Release	93	93

### **INMATE HEALTH SERVICES**

Hospital Admissions			132
Inmates With: HIV228	Active TB0	Hepatitis (	C6,574
Inmates Requiring Ongoin	g Mental Health	Services	10,009

## **INMATE CONDUCT / INMATE GRIEVANCES**

Inmate / Inmate Assaults......20 Inmate Grievances.....276 Inmate / Staff Assaults......59

				JUL	2021	
	INMATE COMMITMENT OFFENSES					
<del>)</del> .	OFFENSE	US Citizens Crir		TOTAL	%	
	Arson	126	3	129	0.4%	
	Assault	4,611	216	4,827	13.5%	
	Auto Theft	1,766	27	1,793	5.0%	
AL	Burglary/Criminal Trespass	2,045	42	2,087	5.8%	
782	Child/Adult Abuse	278	9	287	0.8%	
-	Child Molestation	1,250	284	1,534	4.3%	
	Criminal Damage	125	5	130	0.4%	
	Domestic Violence	128	2	130	0.4%	
	Drug Possession (All)	2,138	38	2,176	6.1%	
)11	Marijuana Only	45	2	47	0.1%	
756	Drug Sales/Trafficking	3,563	574	4,137	11.6%	
78	DUI	1,012	92	1,104	3.1%	
337	Escape	113	1	114	0.3%	
317	Forgery	245	1	246	0.7%	
	Fraud	204	5	209	0.6%	
	Identity Theft	311	5	316	0.9%	
	Kidnapping	1,078	185	1,263	3.5%	
	Manslaughter/Neg. Homicide	e 646	77	723	2.0%	
	Murder	2,896	370	3,266	9.1%	
81	Other	1,485	71	1,556	4.4%	
	Rape/Sexual Assault	476	60	536	1.5%	
-	Robbery	3,171	141	3,312	9.3%	
	Sex Offense	2,659	305	2,964	8.3%	
	Theft	662	8	670	1.9%	
	Trafficking in Stolen Property	/ 474	6	480	1.3%	
TD_	Weapons Offense	1,673	37	1,710	4.8%	
21	TOTAL	33,180	2,566	35,746	100.0%	
36	%	92.8%	7.2%		100.0%	
93	INMATE (	CRIMINAL HIS				
~~		US Citizens Crir		TOTAL	%	
69 50	Violent Offenders *	22,953	1,786	24,739	69.2%	
50	· Current	18,923	1,729	20,652	57.8%	
93	Historical	4,030	57	4,087	11.4%	
	Non-Violent Offenders	10,227	780	11,007	30.8%	
<u></u>	TOTAL <ul> <li>Total Violent Offenders; inclu</li> </ul>	33,180	2,566 a non viel	35,746	100.0%	
32 74	have used a weapon or caus		a non-vioi	enisialule	e who	
74	•			TOTAL	0/	
09		US Citizens Crir		TOTAL 18,166	50.0%	
* * * * *	Prior ADCRR Prison Term	17,761	405	,	50.8%	
76	First ADCRR Prison Term TOTAL	15,419	2,161	17,580	49.2%	
76	IUTAL	33,180	2,566	35,746	100.0%	

JUI Y 2021

# The Arizona Department of Corrections Rehabilitation and Reentry

**David Shinn, Director** 

CORRECTIONS AT A GLANCE





This report contains preliminary statistics as of the end of the month. Changes/updates will be posted on the ADCRR website Please refer to the online reports for the most current data.

#### For further information, contact:

Arizona Department of Corrections Rehabilitation and Reentry 1601 West Jefferson Street Phoenix, Arizona 85007 602-542-5497 https://corrections.az.gov/

This document is available in alternative formats by contacting Central Office Public Access at: 602-542-5886

## **CORRECTIONS AT A GLANCE**

**ARIZONA DEPARTMENT OF CORRECTIONS REHABILITATION & REENTRY** 

JULY 2021

## ADCRR CENSUS

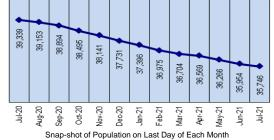
*OP CAP: Operating Capacity Beds = Rated Beds + Temporary Beds						
FACILITY RATED TEMP OP CAP*						
MALE - STATE						
ASPC-Douglas	1,805	343	2,148	1,601		
ASPC-Eyman	3,984	1,793	5,777	5,276		
ASPC-Florence	3,284	697	3,981	2,573		
ASPC-Phoenix	552	168	720	492		
ASPC-Lewis	5,093	870	5,963	4,454		
ASPC-Safford	1,453	416	1,869	1,054		
ASPC-Tucson	4,600	509	5,109	4,500		
ASPC-Winslow	1,626	216	1,842	1,401		
ASPC-Yuma	4,350	420	4,770	3,656		
STATE TOTAL	26,747	5,432	32,179	25,007		
PRIVATE TOTAL	7,900	662	8,562	7,387		
MALE - TOTAL	34,647	6,094	40,741	32,394		
FEMALE - STATE						
ASPC-Douglas	100	0	100	0		
ASPC-Lewis	11	0	11	1		
ASPC-Perryville	4,214	141	4,355	3,351		
FEMALE -TOTAL	4,325	141	4,466	3,352		
PRISON TOTAL	38,972	6,235	45,207	35,746		
COMMUNITY SUPERV	SION OFFE	NDERS		5,089		
ADCRR TOTAL				40,835		
	INMATE DED CARACITY & DODUU ATION DETAIL					

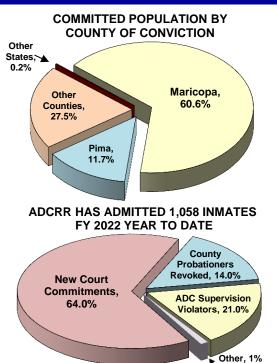
#### INMATE BED CAPACITY & POPULATION DETAIL

CATEGORY	MALE	FEMALE	TOTAL
Operating Capacity Beds	40,741	4,466	45,207
Inmate Population	32,394	3,352	35,746
Bed Surplus / (Deficit)	8,347	1,114	9,461
Month's Admissions	912	146	1,058
Month's Releases	1,085	181	1,266
Month's Growth	(173)	(35)	(208)

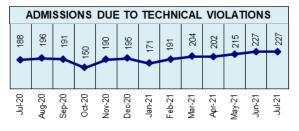
(°Releasees Served an Average of 36 months)



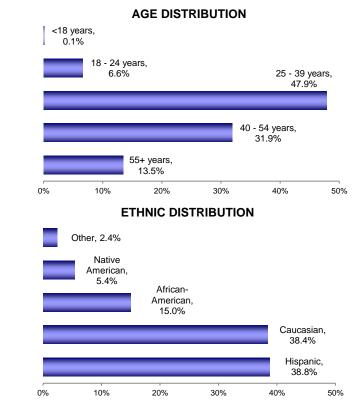




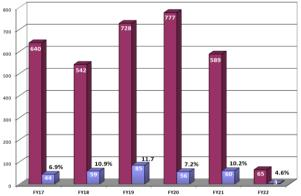
#### ADCRR HAS RELEASED 1,267 INMATES FY 2022 YEAR TO DATE



SPECIAL POPULATION GROUPS					
SENTENCE TY	PE	MALE	FEMALE	TOTAL	
Death Row		111	3	114	
Minors		23	1	24	
Veterans		1,869	19	1,888	
CITIZENSHIP / GENDER DISTRIBUTION					
MALE FEMALE TOTAL					
US Citizens	29,917	3,263	33,180	92.8%	
Crim Aliens	2,477	89	2,566	7.2%	
TOTAL	32,394	3,352	35,746	100.0%	
%	90.6%	9.4%		100.0%	



#### TOTAL STAFF ASSAULTED - WITH INJURY



Total Staff Assaulted Total Staff Injured Through 7-31-21 Includes ADCRR and Contract Beds Updated 8/6/21

ADCRR CONSTITUENT CONTACTS	1,834
ADCRR PERSONNEL ON MILITARY LEAVE	99
ADCRR PERSONNEL ON MILITARY STANDBY	54