JUNE 2021 JUNE 2021

INMATE PROGRAMS

ADCRR assesses recidivism risk and programming needs during intake. Assessment results, along with sentence structure are used to prioritize inmate programmatic goals and placement.

These figures represent a snapshot in time and do not include inmates who have already completed the programs.

Program Enrollment	Sub-Total	TOTAL
ADCRR Education		6,882
Functional Literacy	3,827	8 8 8 9
High School Equivalency	2,390	
Special Education	67	
Career & Technical Education	598	
Tablet Based College		1,086
Addiction Treatment *		722
Sex Offender Treatment		184
Self-Improvement		2,017
Work Programs		18,264
Arizona Correctional Industries		
· Labor Contracts	752	
 Owned & Operated 	651	1
Intergovernmental Agreements	706	
Work Incentive Pay Program	16,276	

Total Program Enrollments ** 29,155

INMATE CONTRIBUTIONS / REPARATIONS

AZ COMMUNITY LABOR	This Month	FY YTD
Fire Crew Hours	58,412	96,688
Public Sector Work Crew Hours	3,887	35,436
ADOT Crews Hours	300	6,425
AZ CRIME VICTIMS		
Court Ordered Restitution Collected	\$162,520	\$2,151,380
Victims' Compensation Collected	\$4,191	\$34,940
Victim Notifications of Release	289	2,909

INMATE HEALTH SERVICES

Hospital Admissions		126
Inmates With: HIV230	Active TB0	Hepatitis C6,696
Inmates Requiring Ongoin	g Mental Health	Services10,067

INMATE CONDUCT / INMATE GRIEVANCES

Inmate / Inmate Assaults	25	Inmate Grievances	255
Inmate / Staff Assaults	51		

INMATE COMMITMENT OFFENSES

INMATE COMMITMENT OFFENSES					
OFFENSE	US Citizens C	rim. Aliens	TOTAL	%	
Arson	127	4	131	0.4%	
Assault	4,651	217	4,868	13.5%	
Auto Theft	1,763	26	1,789	5.0%	
Burglary/Criminal Trespass	2,097	42	2,139	5.9%	
Child/Adult Abuse	278	9	287	0.8%	
Child Molestation	1,259	281	1,540	4.3%	
Criminal Damage	130	5	135	0.4%	
Domestic Violence	118	3	121	0.3%	
Drug Possession (All)	2,180	31	2,211	6.1%	
Marijuana Only	52	2	54	0.2%	
Drug Sales/Trafficking	3,552	587	4,139	11.5%	
DUI	1,019	91	1,110	3.1%	
Escape	117	1	118	0.3%	
Forgery	237	1	238	0.7%	
Fraud	206	5	211	0.6%	
Identity Theft	325	5	330	0.9%	
Kidnapping	1,063	184	1,247	3.5%	
Manslaughter/Neg. Homicide	647	77	724	2.0%	
Murder	2,892	370	3,262	9.1%	
Other	1,500	72	1,572	4.4%	
Rape/Sexual Assault	479	60	539	1.5%	
Robbery	3,192	144	3,336	9.3%	
Sex Offense	2,682	306	2,988	8.3%	
Theft	664	7	671	1.9%	
Trafficking in Stolen Property	472	5	477	1.3%	
Weapons Offense	1,681	36	1,717	4.8%	
TOTAL	33,383	2,571	35,954	100.0%	
%	92.8%	7.2%		100.0%	
INMATE C	RIMINAL H	ISTORY			
	US Citizens C	rim. Aliens	TOTAL	%	
VC-1(O((1*	00.044	4.700	04.000	00.40/	

* Total Violent Offenders; includes offenders of a non-violent statute who have used a weapon or caused an injury

Violent Offenders *

Current

TOTAL

Historical

Non-Violent Offenders

	US Citizens Ci	rim. Aliens	TOTAL	%
Prior ADCRR Prison Term	17,859	407	18,266	50.8%
First ADCRR Prison Term	15,524	2,164	17,688	49.2%
TOTAL	33,383	2,571	35,954	100.0%

23,044

18.960

10,339

33,383

4,084

69.1%

57.6%

11.5%

30.9%

100.0%

24,836

20.692

4,144

11,118

2,571

The Arizona Department of Corrections Rehabilitation and Reentry

David Shinn, Director

CORRECTIONS AT A GLANCE



JUNE 2021

This report contains preliminary statistics as of the end of the month. Changes/updates will be posted on the ADCRR website Please refer to the online reports for the most current data.

For further information, contact:

Arizona Department of Corrections Rehabilitation and Reentry 1601 West Jefferson Street Phoenix, Arizona 85007 602-542-5497

https://corrections.az.gov/

This document is available in alternative formats by contacting Central Office Public Access at: 602-542-5886

^{*}Seventy-eight percent of inmates assessed at intake have significant substance abuse histories.

^{**}Inmates may be enrolled in more than one program.

ADCRR CENSUS

*OP CAP: Operating Capacity Beds = Rated Beds + Temporary Beds

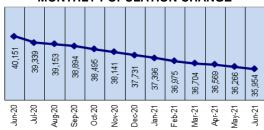
FACILITY	RATED	TEMP	OP CAP*	POP
MALE - STATE				
ASPC-Douglas	1,805	343	2,148	1,686
ASPC-Eyman	3,984	1,793	5,777	5,193
ASPC-Florence	3,284	697	3,981	2,603
ASPC-Phoenix	552	168	720	528
ASPC-Lewis	5,093	870	5,963	4,447
ASPC-Safford	1,453	416	1,869	1,047
ASPC-Tucson	4,600	509	5,109	4,549
ASPC-Winslow	1,626	216	1,842	1,303
ASPC-Yuma	4,350	420	4,770	4,016
STATE TOTAL	26,747	5,432	32,179	25,372
PRIVATE TOTAL	7,900	662	8,562	7,195
MALE - TOTAL	34,647	6,094	40,741	32,567
FEMALE - STATE				
ASPC-Douglas	100	0	100	0
ASPC-Lewis	11	0	11	1
ASPC-Perryville	4,214	141	4,355	3,386
FEMALE -TOTAL	4,325	141	4,466	3,387
PRISON TOTAL	38,972	6,235	45,207	35,954
COMMUNITY SUPERVISION OFFENDERS				5,047
ADCRR TOTAL	_	_		41,001

INMATE BED CAPACITY & POPULATION DETAIL

CATEGORY	MALE	FEMALE	TOTAL
Operating Capacity Beds	40,741	4,466	45,207
Inmate Population	32,567	3,387	35,954
Bed Surplus / (Deficit)	8,174	1,079	9,253
Month's Admissions	990	155	1,145
Month's Releases	1,249	208	1,457
Month's Growth	(259)	(53)	(312)

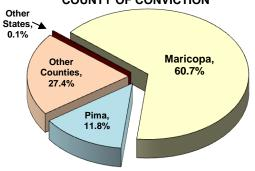
(°Releasees Served an Average of 33 months)





Snap-shot of Population on Last Day of Each Month

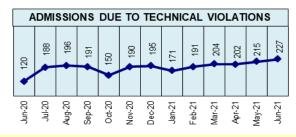
COMMITTED POPULATION BY COUNTY OF CONVICTION



ADCRR HAS ADMITTED 11,518 INMATES FY 2021 YEAR TO DATE



ADCRR HAS RELEASED 15,715 INMATES FY 2021 YEAR TO DATE



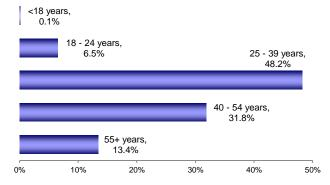
SPECIAL POPULATION GROUPS

SENTENCE TYPE	MALE	FEMALE	TOTAL
Death Row	112	3	115
Minors	29	1	30
Veterans	1,893	20	1,913

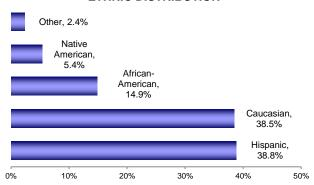
CITIZENSHIP / GENDER DISTRIBUTION

	MALE	FEMALE	TOTAL	%
US Citizens	30,086	3,297	33,383	92.8%
Crim Aliens	2,481	90	2,571	7.2%
TOTAL	32,567	3,387	35,954	100.0%
%	90.6%	9.4%		100.0%

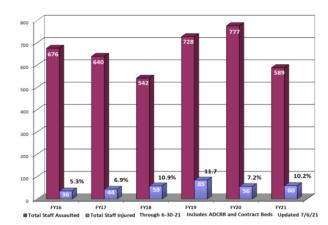
AGE DISTRIBUTION



ETHNIC DISTRIBUTION



TOTAL STAFF ASSAULTED - WITH INJURY



ADCRR CONSTITUENT CONTACTS	1,822
ADCRR PERSONNEL ON MILITARY LEAVE	100
ADCRR PERSONNEL ON MILITARY STANDBY	55