MARCH 2021

INMATE PROGRAMS

ADCRR assesses the recidivism risk and programming needs of each inmate during intake. Assessment results, along with sentence structure, are used to prioritize inmate programmatic goals and placement. These figures represent a snapshot in time and do not include inmates who have already completed the programs.

Program Enrollment	Sub-Total	TOTAL
ADCRR Education		5,513
Functional Literacy	2,992	
High School Equivalency	1,981	
Special Education	85	
Career & Technical Education	455	
Addiction Treatment *		821
Sex Offender Treatment		178
Self-Improvement		1,823
Work Programs		18,269
Arizona Correctional Industries		
Labor Contracts	627	
 Owned & Operated 	593	
Intergovernmental Agreements	399	
Work Incentive Pay Program	16,650	
Total Program Enrollments **		26,604

* Seventy-eight percent of inmates assessed at intake have significant substance abuse histories.

** Inmates may be enrolled in more than one program.

INMATE CONTRIBUTIONS / REPARATIONS

AZ COMMUNITY LABOR	This Month	FY YTD
Fire Crew Hours	0	17,698
Public Sector Work Crew Hours	1,160	20,527
ADOT Crews Hours	992	4,702
AZ CRIME VICTIMS		
Court Ordered Restitution Collected	\$201,159	\$1,607,238
Victims' Compensation Collected	\$3,051	\$22,489
Victim Notifications of Release	260	2,112

INMATE HEALTH SERVICES

Hospital Admissions		148		
Inmates With: HIV292	Active TB0	Hepatitis C6,810		
Inmates Requiring Ongoing Mental Health Services10,211				

INMATE CONDUCT / INMATE GRIEVANCES

Inmate / Inmate Assaults26	Inmate Grievances290
Inmate / Staff Assaults	

TOTAL

INMATE COMMITMENT OFFENSES OFFENSE US Citizens Crim. Aliens TOTAL %				
Arson	131	2 2	133	0.4%
Assault	4,848	224	5,072	13.8%
Auto Theft	1,787	30	1,817	5.0%
Burglary/Criminal Trespass	2,131	44	2,175	5.9%
Child/Adult Abuse	266	10	276	0.8%
Child Molestation	1,266	283	1.549	4.2%
Criminal Damage	138	5	143	0.4%
Domestic Violence	141	1	142	0.4%
Drug Possession (All)	2,354	51	2,405	6.6%
Marijuana Only	66	4	70	0.2%
Drug Sales/Trafficking	3,615	637	4,252	11.6%
DUI	1,025	88	1,113	3.0%
Escape	128	2	130	0.4%
Forgery	257	2	259	0.7%
Fraud	212	6	218	0.6%
Identity Theft	328	4	332	0.9%
Kidnapping	1,063	183	1,246	3.4%
Manslaughter/Neg. Homicide	-	81	739	2.0%
Murder	2,887	371	3,258	8.9%
Other	1,503	71	1,574	4.3%
Rape/Sexual Assault	474	62	536	1.5%
Robbery	3,244	143	3,387	9.2%
Sex Offense	2,667	306	2,973	8.1%
Theft	696	6	702	1.9%
Trafficking in Stolen Property	/ 499	5	504	1.4%
Weapons Offense	1,659	40	1,699	4.6%
TOTAL	34,043	2,661	36,704	100.0%
%	92.8%	7.2%		100.0%
INMATE (CRIMINAL	HISTORY		
	US Citizens	Crim. Aliens	TOTAL	%
Violent Offenders *	23,266	1,807	25,073	68.3%
· Current	19,123	1,741	20,864	56.8%
· Historical	4,143	66	4,209	11.5%
Non-Violent Offenders	10,772	859	11,631	31.7%
TOTAL	34,038	2,666	36,704	100.0%
* Total Violent Offenders; includes offenders of a non-violent statute who have used a weapon or caused an injury				
	US Citizens	Crim. Aliens	TOTAL	%
Prior ADCRR Prison Term	18,206	397	18,603	50.7%
First ADCRR Prison Term	15,832	2,269	18,101	49.3%

34,038

2,666

36,704 100.0%

MARCH 2021

The Arizona Department of Corrections Rehabilitation and Reentry

David Shinn, Director

CORRECTIONS AT A GLANCE



MARCH 2021

This report contains preliminary statistics as of the end of the month. Changes/updates will be posted on the ADCRR website Please refer to the online reports for the most current data.

For further information, contact:

Arizona Department of Corrections Rehabilitation and Reentry 1601 West Jefferson Street Phoenix, Arizona 85007 602-542-5497 https://corrections.az.gov/

This document is available in alternative formats by contacting Central Office Public Access at: 602-542-5886

CORRECTIONS AT A GLANCE

ARIZONA DEPARTMENT OF CORRECTIONS REHABILITATION & REENTRY

MARCH 2021

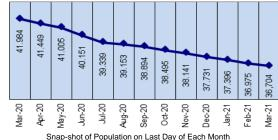
ADCRR CENSUS

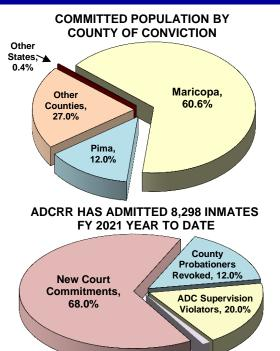
ADCRR CENSUS				
*OP CAP: Operating Capacity Beds = Rated Beds + Temporary Beds				
FACILITY	RATED	TEMP	OP CAP*	POP
MALE - STATE				
ASPC-Douglas	1,805	343	2,148	1,845
ASPC-Eyman	3,984	1,793	5,777	5,363
ASPC-Florence	3,284	697	3,981	2,689
ASPC-Phoenix	552	168	720	516
ASPC-Lewis	5,093	870	5,963	4,598
ASPC-Safford	1,453	416	1,869	1,207
ASPC-Tucson	4,600	509	5,109	4,588
ASPC-Winslow	1,626	216	1,842	1,086
ASPC-Yuma	4,350	420	4,770	4,293
STATE TOTAL	26,747	5,432	32,179	26,185
PRIVATE TOTAL	7,900	662	8,562	6,998
MALE - TOTAL	34,647	6,094	40,741	33,183
FEMALE - STATE				
ASPC-Douglas	100	0	100	0
ASPC-Lewis	11	0	11	1
ASPC-Perryville	4,214	141	4,355	3,520
FEMALE -TOTAL	4,325	141	4,466	3,521
PRISON TOTAL	38,972	6,235	45,207	36,704
COMMUNITY SUPERVI	SION OFFE	NDERS		5,113
ADCRR TOTAL				41,817
INMATE BED CAPACITY & POPULATION DETAIL				
				TOTAL

CATEGORY	MALE	FEMALE	TOTAL
Operating Capacity Beds	40,741	4,466	45,207
Inmate Population	33,183	3,521	36,704
Bed Surplus / (Deficit)	7,558	945	8,503
Month's Admissions	877	175	1,052
Month's Releases	1,109	214	1,323
Month's Growth	(232)	(39)	(271)

(°Releasees Served an Average of 33 months)

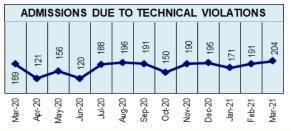


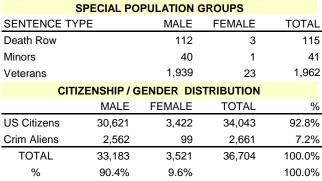


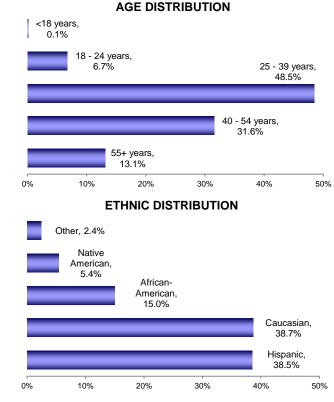


ADCRR HAS RELEASED 11,745 INMATES FY 2021 YEAR TO DATE

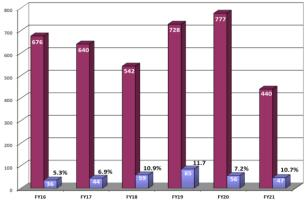
Other, 0%







TOTAL STAFF ASSAULTED - WITH INJURY



Total Staff Assaulted Total Staff Injured Through 3-31-21 Includes ADCRR and Contract Beds Updated 4/7/21

ADCRR CONSTITUENT CONTACTS	1,636
ADCRR PERSONNEL ON MILITARY LEAVE	96
ADCRR PERSONNEL ON MILITARY STANDBY	55