MAY 2021 MAY 2021

INMATE PROGRAMS

ADCRR assesses recidivism risk and programming needs during intake. Assessment results, along with sentence structure are used to prioritize inmate programmatic goals and placement.

These figures represent a snapshot in time and do not include inmates who have already completed the programs.

Program Enrollment	Sub-Total	TOTAL
ADCRR Education		6,535
Functional Literacy	3,526	
High School Equivalency	2,297	
Special Education	76	
Career & Technical Education	636	
Tablet Based College		1,299
Addiction Treatment *		730
Sex Offender Treatment		178
Self-Improvement		1,870
Work Programs		18,467
Arizona Correctional Industries		
 Labor Contracts 	617	
 Owned & Operated 	665	
Intergovernmental Agreements	508	
Work Incentive Pay Program	16,677	
Total Program Enrollments **		29,079

Total Program Enrollments **

INMATE CONTRIBUTIONS / REPARATIONS

AZ COMMUNITY LABOR	This Month	FY YTD
Fire Crew Hours	20,578	38,276
Public Sector Work Crew Hours	3,983	31,549
ADOT Crews Hours	881	6,125
AZ CRIME VICTIMS		
Court Ordered Restitution Collected	\$178,450	\$1,988,859
Victims' Compensation Collected	\$3,261	\$30,749
Victim Notifications of Release	220	2,620

INMATE HEALTH SERVICES

Hospital Admis	ssions			142
Inmates With:	HIV226	Active TB0	Hepatitis C.	6,723
Inmates Requ	iring Ongoing	Mental Health	Services	10,130

INMATE CONDUCT / INMATE GRIEVANCES

Inmate / Inmate Assaults23	Inmate Grievances238
Inmate / Staff Assaults 38	

INMATE COMMITMENT OFFENSES

OFFENSE US Citizens Crim. Aliens TOTAL					
	Arson	129	3	132	0.4%
	Assault	4,806	220	5,026	13.9%
	Auto Theft	1,774	27	1,801	5.0%
	Burglary/Criminal Trespass	2,122	44	2,166	6.0%
	Child/Adult Abuse	274	9	283	0.8%
	Child Molestation	1,251	284	1,535	4.2%
	Criminal Damage	131	5	136	0.4%
	Domestic Violence	121	3	124	0.3%
	Drug Possession (All)	2,231	28	2,259	6.2%
	Marijuana Only	53	2	55	0.2%
	Drug Sales/Trafficking	3,574	596	4,170	11.5%
	DUI	1,037	84	1,121	3.1%
	Escape	121	1	122	0.3%
	Forgery	240	2	242	0.7%
	Fraud	209	5	214	0.6%
	Identity Theft	327	5	332	0.9%
	Kidnapping	1,062	182	1,244	3.4%
	Manslaughter/Neg. Homicide	e 647	78	725	2.0%
	Murder	2,888	368	3,256	9.0%
	Other	1,506	74	1,580	4.4%
	Rape/Sexual Assault	476	60	536	1.5%
	Robbery	3,226	144	3,370	9.3%
	Sex Offense	2,673	303	2,976	8.2%
	Theft	670	4	674	1.9%
	Trafficking in Stolen Propert	y 480	5	485	1.3%
	Weapons Offense	1,667	35	1,702	4.7%
	TOTAL	33,695	2,571	36,266	100.0%
	%	92.9%	7.1%		100.0%
	INMATE	CRIMINAL	HISTORY		

	US Citizens Crim. Aliens		TOTAL	%
Violent Offenders *	23,176	1,831	25,007	69.0%
· Current	19,125	1,734	20,859	57.5%
· Historical	4,051	97	4,148	11.4%
Non-Violent Offenders	10,463	796	11,259	31.0%
TOTAL	33,639	2,627	36,266	100.0%

^{*} Total Violent Offenders; includes offenders of a non-violent statute who have used a weapon or caused an injury

	US Citizens Cr	rim. Aliens	TOTAL	%
Prior ADCRR Prison Term	18,002	405	18,407	50.8%
First ADCRR Prison Term	15,637	2,222	17,859	49.2%
TOTAL	33,639	2,627	36,266	100.0%

The Arizona Department of Corrections Rehabilitation and Reentry

David Shinn, Director

CORRECTIONS **GLANCE**



MAY 2021

This report contains preliminary statistics as of the end of the month. Changes/updates will be posted on the ADCRR website Please refer to the online reports for the most current data.

For further information, contact:

Arizona Department of Corrections Rehabilitation and Reentry 1601 West Jefferson Street Phoenix, Arizona 85007 602-542-5497

https://corrections.az.gov/

This document is available in alternative formats by contacting Central Office Public Access at: 602-542-5886

^{*}Seventy-eight percent of inmates assessed at intake have significant substance abuse histories.

^{**}Inmates may be enrolled in more than one program.

ADCRR CENSUS

*OP CAP: Operating Capacity Beds = Rated Beds + Temporary Beds

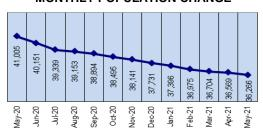
OF CAP. Operating Capacity Beds = Rated Beds + Temporary Beds					
FACILITY	RATED	TEMP	OP CAP*	POP	
MALE - STATE					
ASPC-Douglas	1,805	343	2,148	1,742	
ASPC-Eyman	3,984	1,793	5,777	5,163	
ASPC-Florence	3,284	697	3,981	2,656	
ASPC-Phoenix	552	168	720	545	
ASPC-Lewis	5,093	870	5,963	4,524	
ASPC-Safford	1,453	416	1,869	1,082	
ASPC-Tucson	4,600	509	5,109	4,573	
ASPC-Winslow	1,626	216	1,842	1,225	
ASPC-Yuma	4,350	420	4,770	4,022	
STATE TOTAL	26,747	5,432	32,179	25,532	
PRIVATE TOTAL	7,900	662	8,562	7,294	
MALE - TOTAL	34,647	6,094	40,741	32,826	
FEMALE - STATE					
ASPC-Douglas	100	0	100	0	
ASPC-Lewis	11	0	11	1	
ASPC-Perryville	4,214	141	4,355	3,439	
FEMALE -TOTAL	4,325	141	4,466	3,440	
PRISON TOTAL	38,972	6,235	45,207	36,266	
COMMUNITY SUPERV	ISION OFFE	NDERS		5,040	
ADCRR TOTAL				41,306	

INMATE BED CAPACITY & POPULATION DETAIL

CATEGORY	MALE	FEMALE	TOTAL
Operating Capacity Beds	40,741	4,466	45,207
Inmate Population	32,826	3,440	36,266
Bed Surplus / (Deficit)	7,915	1,026	8,941
Month's Admissions	846	126	972
Month's Releases	1,100	175	1,275
Month's Growth	(254)	(49)	(303)

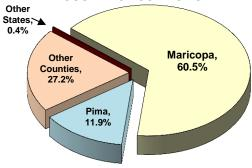
(°Releasees Served an Average of 33 months)

MONTHLY POPULATION CHANGE

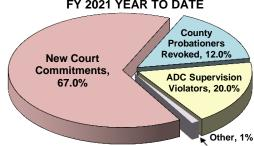


Snap-shot of Population on Last Day of Each Month

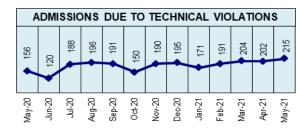
COMMITTED POPULATION BY COUNTY OF CONVICTION



ADCRR HAS ADMITTED 10,373 INMATES FY 2021 YEAR TO DATE



ADCRR HAS RELEASED 14,258 INMATES FY 2021 YEAR TO DATE



SPECIAL POPULATION GROUPS

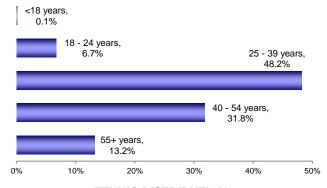
OFFITENIOE TYPE

SENTENCE TYPE	MALE	FEMALE	TOTAL	
Death Row	112	3	115	
Minors	32	1	33	
Veterans	1,911	22	1,933	
OUTLITENSING A GENERAL RICERSING THE PARTY OF THE PARTY O				

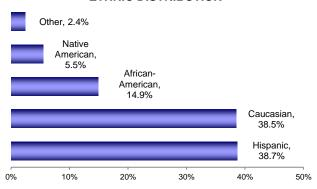
CITIZENSHIP / GENDER DISTRIBUTION

	MALE	FEMALE	TOTAL	%
US Citizens	30,346	3,349	33,695	92.9%
Crim Aliens	2,480	91	2,571	7.1%
TOTAL	32,826	3,440	36,266	100.0%
%	90.5%	9.5%		100.0%

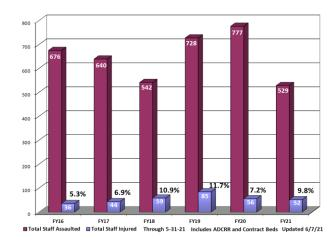
AGE DISTRIBUTION



ETHNIC DISTRIBUTION



TOTAL STAFF ASSAULTED - WITH INJURY



ADCRR CONSTITUENT CONTACTS 1,455
ADCRR PERSONNEL ON MILITARY LEAVE 96
ADCRR PERSONNEL ON MILITARY STANDBY 54