SEPTEMBER 2021 SEPTEMBER 2021

26,846

INMATE PROGRAMS

ADCRR assesses recidivism risk and programming needs during intake. Assessment results, along with sentence structure are used to prioritize inmate programmatic goals and placement.

These figures represent a snapshot in time and do not include inmates who have already completed the programs.

Program Enrollment	Sub-Total	TOTAL
ADCRR Education		4,434
Functional Literacy	1,605	
High School Equivalency	1,829	
Special Education	65	
Career & Technical Education	935	
Tablet Based College		774
Addiction Treatment *		711
Sex Offender Treatment		189
Self-Improvement		2,247
Work Programs		18,491
Arizona Correctional Industries		
 Labor Contracts 	1,006	
 Owned & Operated 	692	
Intergovernmental Agreements	1,138	
Work Incentive Pay Program	15,655	

*Seventy-eight percent of inmates assessed at intake have significant substance abuse histories.

Total Program Enrollments **

INMATE CONTRIBUTIONS / REPARATIONS

AZ COMMUNITY LABOR	This Month	FY YTD
Fire Crew Hours	13,988	46,718
Public Sector Work Crew Hours	69,326	137,483
ADOT Crews Hours	12,309	20,219
AZ CRIME VICTIMS		
Court Ordered Restitution Collected	\$173,392	\$543,700
Victims' Compensation Collected	\$8,620	\$24,103
Victim Notifications of Release	86	269

INMATE HEALTH SERVICES

Hospital Admissions		123
Inmates With: HIV229	Active TB0	Hepatitis C5,542
Inmates Requiring Ongoin	g Mental Health	Services9,659

INMATE CONDUCT / INMATE GRIEVANCES

Inmate / Inmate Assaults28	Inmate Grievances254
Inmate / Staff Assaults33	

INMATE COMMITMENT OFFENSES

INMATE COMMITMENT OFFENSES				
OFFENSE L	JS Citizens (Crim. Aliens	TOTAL	%
Arson	129	5	134	0.4%
Assault	4,615	212	4,827	13.6%
Auto Theft	1,803	25	1,828	5.2%
Burglary/Criminal Trespass	2,015	42	2,057	5.8%
Child/Adult Abuse	271	11	282	0.8%
Child Molestation	1,230	283	1,513	4.3%
Criminal Damage	128	5	133	0.4%
Domestic Violence	142	3	145	0.4%
Drug Possession (All)	2,019	40	2,059	5.8%
Marijuana Only	38	2	40	0.1%
Drug Sales/Trafficking	3,558	545	4,103	11.6%
DUI	1,009	88	1,097	3.1%
Escape	116	1	117	0.3%
Forgery	235	1	236	0.7%
Fraud	189	5	194	0.5%
Identity Theft	296	6	302	0.9%
Kidnapping	1,073	181	1,254	3.5%
Manslaughter/Neg. Homicide	646	73	719	2.0%
Murder	2,900	364	3,264	9.2%
Other	1,452	76	1,528	4.3%
Rape/Sexual Assault	476	60	536	1.5%
Robbery	3,130	139	3,269	9.2%
Sex Offense	2,643	309	2,952	8.3%
Theft	636	6	642	1.8%
Trafficking in Stolen Property	461	6	467	1.3%
Weapons Offense	1,679	33	1,712	4.8%
TOTAL	32,889	2,521	35,410	100.0%
%	92.9%	7.1%		100.0%
INMATE C	RIMINAL H	HISTORY		
	10.000	O . A.I.	TOTAL	0/

	US Citizens Cr	im. Aliens	TOTAL	%
Violent Offenders *	22,836	1,768	24,604	69.5%
· Current	18,905	1,710	20,615	58.2%
· Historical	3,931	58	3,989	11.3%
Non-Violent Offenders	10,053	753	10,806	30.5%
TOTAL	32,889	2,521	35,410	100.0%

^{*} Total Violent Offenders; includes offenders of a non-violent statute who have used a weapon or caused an injury

	US Citizens Ci	rim. Aliens	TOTAL	<u></u>
Prior ADCRR Prison Term	17,582	398	17,980	50.8%
First ADCRR Prison Term	15,307	2,123	17,430	49.2%
TOTAL	32,889	2,521	35,410	100.0%

The Arizona Department of Corrections Rehabilitation and Reentry

David Shinn, Director

CORRECTIONS AT A GLANCE



SEPTEMBER 2021

This report contains preliminary statistics as of the end of the month. Changes/updates will be posted on the ADCRR website Please refer to the online reports for the most current data.

For further information, contact:

Arizona Department of Corrections Rehabilitation and Reentry 1601 West Jefferson Street Phoenix, Arizona 85007 602-542-5497

https://corrections.az.gov/

This document is available in alternative formats by contacting Central Office Public Access at: 602-542-5886

10/8/2021

^{**}Inmates may be enrolled in more than one program.

ADCRR CENSUS

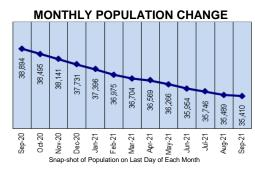
*OP CAP: Operating Capacity Beds = Rated Beds + Temporary Beds

FACILITY	RATED	TEMP	OP CAP*	POP
MALE - STATE				
ASPC-Douglas	1,805	343	2,148	1,524
ASPC-Eyman	3,984	1,833	5,817	5,219
ASPC-Florence	3,284	697	3,981	2,534
ASPC-Phoenix	552	168	720	468
ASPC-Lewis	5,093	870	5,963	4,420
ASPC-Safford	1,453	416	1,869	1,035
ASPC-Tucson	4,600	516	5,116	4,420
ASPC-Winslow	1,626	216	1,842	1,481
ASPC-Yuma	4,350	420	4,770	3,374
STATE TOTAL	26,747	5,479	32,226	24,475
PRIVATE TOTAL	7,900	662	8,562	7,616
MALE - TOTAL	34,647	6,141	40,788	32,091
FEMALE - STATE				
ASPC-Douglas	100	0	100	0
ASPC-Lewis	11	0	11	1
ASPC-Perryville	4,214	141	4,355	3,318
FEMALE -TOTAL	4,325	141	4,466	3,319
PRISON TOTAL	38,972	6,282	45,254	35,410
COMMUNITY SUPERVI	SION OFFE	NDERS		5,034
ADCRR TOTAL				40,444

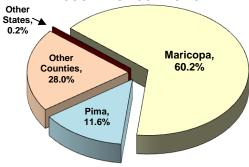
INMATE BED CAPACITY & POPULATION DETAIL

CATEGORY	MALE	FEMALE	TOTAL
Operating Capacity Beds	40,788	4,466	45,254
Inmate Population	32,091	3,319	35,410
Bed Surplus / (Deficit)	8,697	1,147	9,844
Month's Admissions	934	159	1,093
Month's Releases	1,025	147	1,172
Month's Growth	(91)	12	(79)

(°Releasees Served an Average of 35 months)



COMMITTED POPULATION BY COUNTY OF CONVICTION



ADCRR HAS ADMITTED 3,200 INMATES FY 2022 YEAR TO DATE



ADCRR HAS RELEASED 3,745 INMATES FY 2022 YEAR TO DATE



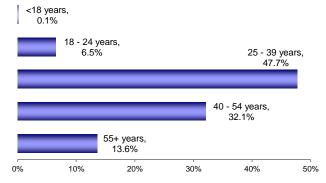
SPECIAL POPULATION GROUPS

SENTENCE TYPE	MALE	FEMALE	TOTAL
Death Row	111	3	114
Minors	20	1	21
Veterans	1,851	16	1,867
OUTLITENIOUUD /		-DIDIJE ON	

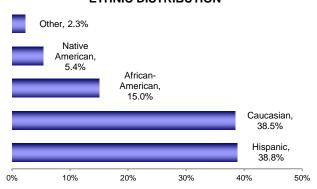
CITIZENSHIP / GENDER DISTRIBUTION

	MALE	FEMALE	TOTAL	%
US Citizens	29,660	3,229	32,889	92.9%
Crim Aliens	2,431	90	2,521	7.1%
TOTAL	32,091	3,319	35,410	100.0%
%	90.6%	9.4%		100.0%

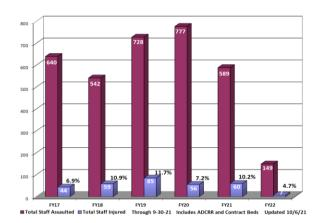
AGE DISTRIBUTION



ETHNIC DISTRIBUTION



TOTAL STAFF ASSAULTED - WITH INJURY



ADCRR CONSTITUENT CONTACTS	1,820
ADCRR PERSONNEL ON MILITARY LEAVE	92
ADCRR PERSONNEL ON MILITARY STANDBY	58