APRIL 2022 APRIL 2022

24,814

INMATE PROGRAMS

ADCRR assesses recidivism risk and programming needs during intake. Assessment results, along with sentence structure are used to prioritize inmate programmatic goals and placement.

These figures represent a snapshot in time and do not include inmates who have already completed the programs.

Program Enrollment	Sub-Total	TOTAL
ADCRR Education		3,710
Functional Literacy	1,109	
High School Equivalency	1,621	
Special Education	49	
Career & Technical Education	931	
Tablet Based College		572
Addiction Treatment *		730
Sex Offender Treatment		236
Self-Improvement		1,858
Work Programs		17,708
Arizona Correctional Industries		
 Labor Contracts 	1,019	
 Owned & Operated 	654	
Intergovernmental Agreements	1,131	
Work Incentive Pay Program	14,904	

Total Program Enrollments **

INMATE CONTRIBUTIONS / REPARATIONS

AZ COMMUNITY LABOR	This Month	FY YTD
Fire Crew Hours	40,346	185,347
Public Sector Work Crew Hours	51,899	580,721
ADOT Crews Hours	12,846	98,594
AZ CRIME VICTIMS		
Court Ordered Restitution Collected	\$163,423	\$1,605,632
Victims' Compensation Collected	\$18,487	\$108,494
Victim Notifications of Release	76	883
INMATE HEALTH	SERVICES	
Hospital Admissions		118
Inmates With: HIV209 Active	TB0 Hepa	atitis C…5,051
Inmates Requiring Ongoing Menta	al Health Servio	ces7,847

INMATE CONDUCT / INMATE GRIEVANCES

Inmate / Inmate Assaults17	Inmate Grievances355
Inmate / Staff Assault11 - (25	Pending decision)
Assaults per 1000 Inmates0.340 -	(Closed cases only)

INMATE COMMITMENT OFFENSES US Citizens Crim. Aliens TOT.

OFFENSE US Citizens Crim. Aliens TOTAL				
Arson	147	7	154	0.5%
Assault	4,478	183	4,661	13.9%
Auto Theft	1,706	25	1,731	5.1%
Burglary/Criminal Trespass	1,783	37	1,820	5.4%
Child/Adult Abuse	267	14	281	0.8%
Child Molestation	1,202	268	1,470	4.4%
Criminal Damage	106	6	112	0.3%
Domestic Violence	118	3	121	0.4%
Drug Possession (All)	1,609	35	1,644	4.9%
Marijuana Only	22	2	24	0.1%
Drug Sales/Trafficking	3,474	526	4,000	11.9%
DUI	877	82	959	2.9%
Escape	102	1	103	0.3%
Forgery	201	2	203	0.6%
Fraud	173	4	177	0.5%
Identity Theft	260	4	264	0.8%
Kidnapping	1,030	167	1,197	3.6%
Manslaughter/Neg. Homicide	675	67	742	2.2%
Murder	2,924	358	3,282	9.8%
Other	1,330	68	1,398	4.2%
Rape/Sexual Assault	465	64	529	1.6%
Robbery	3,022	129	3,151	9.4%
Sex Offense	2,672	309	2,981	8.9%
Theft	538	6	544	1.6%
Trafficking in Stolen Property	399	5	404	1.2%
Weapons Offense	1,647	35	1,682	5.0%
TOTAL	31,227	2,407	33,634	100.0%
%	92.8%	7.2%		100.0%
INMATE (CRIMINAL	HISTORY		

INMATE CRIMINAL HISTORY

	US Citizens Cr	im. Aliens	TOTAL	%
Violent Offenders *	22,272	1,701	23,973	71.3%
· Current	18,828	1,648	20,476	60.9%
· Historical	3,444	53	3,497	10.4%
Non-Violent Offenders	8,955	706	9,661	28.7%
TOTAL	31,227	2,407	33,634	100.0%

^{*} Total Violent Offenders; includes offenders of a non-violent statute who have used a weapon or caused an injury

	US Citizens C	rım. Aliens	TOTAL	%
Prior ADCRR Prison Term	16,500	373	16,873	50.2%
First ADCRR Prison Term	14,727	2,034	16,761	49.8%
TOTAL	31,227	2,407	33,634	100.0%

The Arizona Department of Corrections Rehabilitation and Reentry

David Shinn, Director

CORRECTIONS AT A GLANCE



APRIL 2022

This report contains preliminary statistics as of the end of the month. Changes/updates will be posted on the ADCRR website Please refer to the online reports for the most current data.

For further information, contact:

Arizona Department of Corrections Rehabilitation and Reentry 1601 West Jefferson Street Phoenix, Arizona 85007 602-542-5497

https://corrections.az.gov/

This document is available in alternative formats by contacting Central Office Public Access at: 602-542-5886

5/11/2022

^{*84.3} percent of inmates assessed at intake have significant substance abuse histories.

^{**}Inmates may be enrolled in more than one program.

ADCRR CENSUS

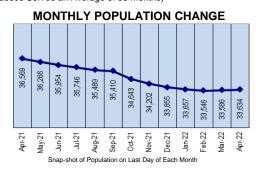
*OP CAP: Operating Capacity Beds = Rated Beds + Temporary Beds

FACILITY	RATED	TEMP	OP CAP*	POP
MALE - STATE				<u></u>
ASPC-Douglas	1,805	140	1,945	1,179
ASPC-Eyman	3,984	1,833	5,817	5,397
ASPC-Florence	2,123	521	2,644	1,251
ASPC-Phoenix	552	202	754	564
ASPC-Lewis	5,093	870	5,963	4,786
ASPC-Safford	1,453	160	1,613	903
ASPC-Tucson	4,600	516	5,116	4,647
ASPC-Winslow	1,626	0	1,626	1,043
ASPC-Yuma	4,350	340	4,690	3,078
STATE TOTAL	25,586	4,582	30,168	22,848
PRIVATE TOTAL	10,606	662	11,268	7,712
MALE - TOTAL	36,192	5,244	41,436	30,560
FEMALE - STATE				
ASPC-Douglas	100	0	100	0
ASPC-Lewis	11	0	11	0
ASPC-Perryville	4,214	141	4,355	3,074
FEMALE -TOTAL	4,325	141	4,466	3,074
PRISON TOTAL	40,517	5,385	45,902	33,634
COMMUNITY SUPERVI	SION OFFE	NDERS		5,192
ADCRR TOTAL	_			38,826

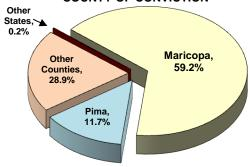
INMATE BED CAPACITY & POPULATION DETAIL

CATEGORY	MALE	FEMALE	TOTAL
Operating Capacity Beds	41,436	4,466	45,902
Inmate Population	30,560	3,074	33,634
Bed Surplus / (Deficit)	10,876	1,392	12,268
Month's Admissions	1,047	125	1,172
Month's Releases	998	126	1,124
Month's Growth	49	(1)	48

(*Releasees Served an Average of 35 months)



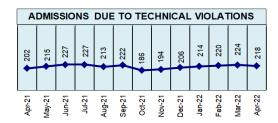




ADCRR HAS ADMITTED 10,190 INMATES FY 2022 YEAR TO DATE



ADCRR HAS RELEASED 12,511 INMATES FY 2022 YEAR TO DATE



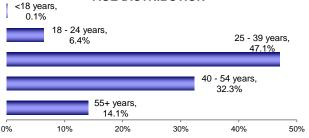
SPECIAL POPULATION GROUPS

SENTENCE TYPE	MALE	FEMALE	TOTAL
Death Row	110	3	113
Minors	26	0	26
Veterans	1,749	18	1,767

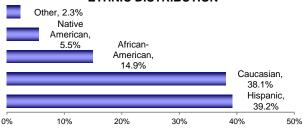
CITIZENSHIP / GENDER DISTRIBUTION

	MALE	FEMALE	TOTAL	%
US Citizens	28,228	2,999	31,227	92.8%
Crim Aliens	2,332	75	2,407	7.2%
TOTAL	30,560	3,074	33,634	100.0%
%	90.9%	9.1%		100.0%

AGE DISTRIBUTION



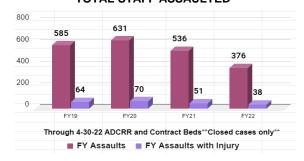
ETHNIC DISTRIBUTION



TOTAL STAFF ASSAULTED PER 1000 INMATES



TOTAL STAFF ASSAULTED



ADCRR CONSTITUENT CONTACTS	1,426
ADCRR PERSONNEL ON MILITARY LEAVE	70
ADCRR PERSONNEL ON MILITARY STANDBY	65