### AUGUST 2022 AUGUST 2022

#### **INMATE PROGRAMS**

ADCRR assesses recidivism risk and programming needs during intake. Assessment results, along with sentence structure are used to prioritize inmate programmatic goals and placement.

These figures represent a snapshot in time and do not include inmates who have already completed the programs.

Program Enrollment	Sub-Total	TOTAL
ADCRR Education		3,911
Functional Literacy	1,222	
High School Equivalency	1,485	
Special Education	38	
Career & Technical Education	1,166	
Tablet Based College		459
Addiction Treatment *		509
Sex Offender Treatment		257
Self-Improvement		2,196
Work Programs		17,589
Arizona Correctional Industries		
<ul> <li>Labor Contracts</li> </ul>	1,013	
<ul> <li>Owned &amp; Operated</li> </ul>	670	
Intergovernmental Agreements	1,139	
Work Incentive Pay Program	14,767	

#### Total Program Enrollments \*\*

24,921

#### **INMATE CONTRIBUTIONS / REPARATIONS**

AZ COMMUNITY LABOR	This Month	FY YTD
Fire Crew Hours	26,158	51,713
Public Sector Work Crew Hours	46,068	94,965
ADOT Crews Hours	12,702	21,347
AZ CRIME VICTIMS		
Court Ordered Restitution Collected	\$136,377	\$262,304
Victims' Compensation Collected	\$12,826	\$26,636
Victim Notifications of Release	69	145
INMATE HEALTH S	ERVICES	
Hospital Admissions		109
Inmates With: HIV202 Active T	B0 Hepatit	is C…4,835
Inmates Requiring Ongoing Mental	Health Services	s7,027

#### INMATE CONDUCT / INMATE GRIEVANCES

Inmate / Inmate Assaults26		Inmate Grievances	.550
Inmate / Staff Assault15 - (1	17	Pending decision)	
Assaults per 1000 Inmates0.453	} -	(Closed cases only)	

#### INMATE COMMITMENT OFFENSES

OFFENSE INMATE CO	US Citizens C		TOTAL	%
Arson	146	8	154	0.5%
Assault	4,456	186	4,642	13.9%
Auto Theft	1,678	22	1,700	5.1%
Burglary/Criminal Trespass	1,759	35	1,794	5.4%
Child/Adult Abuse	261	16	277	0.8%
Child Molestation	1,173	258	1,431	4.3%
Criminal Damage	108	5	113	0.3%
Domestic Violence	124	4	128	0.4%
Drug Possession (All)	1,516	24	1,540	4.6%
Marijuana Only	22	1	23	0.1%
Drug Sales/Trafficking	3,454	529	3,983	11.9%
DUI	843	74	917	2.7%
Escape	99	2	101	0.3%
Forgery	191	4	195	0.6%
Fraud	152	5	157	0.5%
Identity Theft	250	4	254	0.8%
Kidnapping	1,016	160	1,176	3.5%
Manslaughter/Neg. Homicide	716	66	782	2.3%
Murder	2,939	355	3,294	9.9%
Other	1,422	65	1,487	4.5%
Rape/Sexual Assault	466	65	531	1.6%
Robbery	2,974	125	3,099	9.3%
Sex Offense	2,715	315	3,030	9.1%
Theft	519	8	527	1.6%
Trafficking in Stolen Property	384	6	390	1.2%
Weapons Offense	1,628	34	1,662	5.0%
TOTAL	31,011	2,376	33,387	100.0%
%	92.9%	7.1%		100.0%
INMATE CRIMINAL HISTORY				

	US Citizens Cri	im. Aliens	TOTAL	%
Violent Offenders *	22,289	1,688	23,977	71.8%
· Current	18,954	1,640	20,594	61.7%
· Historical	3,335	48	3,383	10.1%
Non-Violent Offenders	8,722	688	9,410	28.2%
TOTAL	31,011	2,376	33,387	100.0%

<sup>\*</sup> Total Violent Offenders; includes offenders of a non-violent statute who have used a weapon or caused an injury

	US Citizens Ci	rım. Aliens	TOTAL	%
Prior ADCRR Prison Term	16,267	362	16,629	49.8%
First ADCRR Prison Term	14,744	2,014	16,758	50.2%
TOTAL	31,011	2,376	33,387	100.0%

# The Arizona Department of Corrections Rehabilitation and Reentry

**David Shinn, Director** 

# CORRECTIONS AT A GLANCE



## **AUGUST 2022**

This report contains preliminary statistics as of the end of the month. Changes/updates will be posted on the ADCRR website. Please refe to the online reports for the most current data.

#### For further information, contact:

Arizona Department of Corrections Rehabilitation and Reentry 1601 West Jefferson Street Phoenix, Arizona 85007 602-542-5497

https://corrections.az.gov/

This document is available in alternative formats by contacting Central Office Public Access at: 602-542-5886

9/8/2022

<sup>\*81.9%</sup> of inmates assessed at intake have significant substance abuse histories. \*\*Inmates may be enrolled in more than one program.

#### ADCRR CENSUS

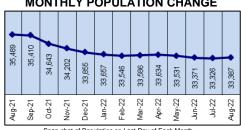
\*OP CAP: Operating Capacity Beds = Rated Beds + Temporary Beds

			- 1 7	
FACILITY	RATED	TEMP	OP CAP*	POP
MALE - STATE				
ASPC-Douglas	1,805	140	1,945	1,174
ASPC-Eyman	4,528	2,174	6,702	5,812
ASPC-Florence	0	0	0	0
ASPC-Phoenix	552	202	754	598
ASPC-Lewis	5,093	870	5,963	4,392
ASPC-Safford	1,703	160	1,863	1,160
ASPC-Tucson	4,600	516	5,116	4,392
ASPC-Winslow	1,626	0	1,626	810
ASPC-Yuma	4,350	340	4,690	4,006
STATE TOTAL	24,257	4,402	28,659	22,344
PRIVATE TOTAL	10,606	562	11,168	8,017
MALE - TOTAL	34,863	4,964	39,827	30,361
FEMALE - STATE				
ASPC-Douglas	100	0	100	0
ASPC-Lewis	11	0	11	1
ASPC-Perryville	4,214	141	4,355	3,025
FEMALE -TOTAL	4,325	141	4,466	3,026
PRISON TOTAL	39,188	5,105	44,293	33,387
COMMUNITY SUPERVI	SION OFFE	NDERS		5,197
ADCRR TOTAL				38,584

#### **INMATE BED CAPACITY & POPULATION DETAIL**

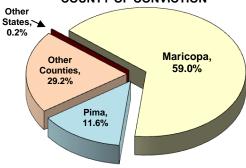
CATEGORY	MALE	FEMALE	TOTAL		
Operating Capacity Beds	39,827	4,466	44,293		
Inmate Population	30,361	3,026	33,387		
Temporary Beds	4,964	141	5,105		
Actual Bed Surplus / (Deficit)	4,502	1,299	5,801		
Month's Admissions	1,136	139	1,275		
Month's Releases	1,048	166	1,214		
Month's Growth	88	(27)	61		
(*Releasees Served an Average of 36 months)					

#### **MONTHLY POPULATION CHANGE**

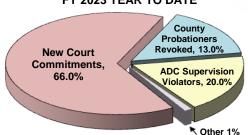


Snap-shot of Population on Last Day of Each Month

#### **COMMITTED POPULATION BY COUNTY OF CONVICTION**



#### **ADCRR HAS ADMITTED 2,351 INMATES FY 2023 YEAR TO DATE**



#### **ADCRR HAS RELEASED 2,335 INMATES FY 2023 YEAR TO DATE**



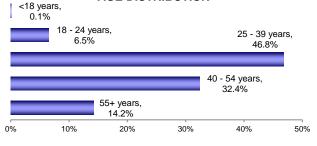
#### **SPECIAL POPULATION GROUPS**

SENTENCE TYPE	MALE	FEMALE	TOTAL
Death Row	108	3	111
Minors	25	0	25
Veterans	1,684	19	1,703

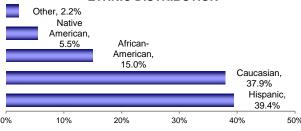
#### CITIZENSHIP / GENDER DISTRIBUTION

	MALE	FEMALE	TOTAL	%
US Citizens	28,065	2,946	31,011	92.9%
Crim Aliens	2,296	80	2,376	7.1%
TOTAL	30,361	3,026	33,387	100.0%
%	90.9%	9.1%		100.0%

#### AGE DISTRIBUTION



#### **ETHNIC DISTRIBUTION**

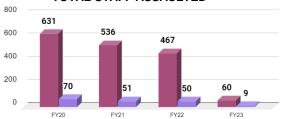


#### **TOTAL STAFF ASSAULTED PER 1000 INMATES**



Through 8-31-22 ADCRR and Contract Beds\*\*Closed cases only\* ■ Assaults ■ Assaults with Injury

#### **TOTAL STAFF ASSAULTED**



Through 8-31-22 ADCRR and Contract Beds\*\*Closed cases only\*\* FY Assaults FY Assaults with Injury

ADCRR CONSTITUENT CONTACTS	1,756
ADCRR PERSONNEL ON MILITARY LEAVE	62
ADCRR PERSONNEL ON MILITARY STANDBY	66