DECEMBER 2022			
INMATE PRO	GRAMS		
ADCRR assesses recidivism risk and pr	ogramming needs du	ring intake.	OFFENS
Assessment results, along with sentence		o prioritize	Arson
inmate programmatic goals and placeme These figures represent a snapshot in		clude	Assault
inmates who have already completed			Auto The
Program Enrollment	Sub-Total	TOTAL	Burglary,
ADCRR Education		3,927	Child/Ad
Functional Literacy	1,396		Child Mo
High School Equivalency	1,460		Criminal
Special Education	38		Domesti
Career & Technical Education	1,033		Drug Po
Tablet Based College		403	Marijua
Addiction Treatment *		667	Drug Sa
Sex Offender Treatment		238	DUI
Self-Improvement		2,159	Escape
Work Programs		17,618	Forgery
Arizona Correctional Industries			Fraud
Labor Contracts	869		Identity 7
Owned & Operated	655		Kidnappi
Intergovernmental Agreements	1,182		Manslau

14.912

25,012

*82.7% of inmates assessed at intake have significant substance abuse histories. **Inmates may be enrolled in more than one program.

Work Incentive Pay Program

Total Program Enrollments **

INMATE COMMUNITY RESTITUTION

AZ COMMUNITY PROJECTS	This Month	FY YTD		
Fire Crew Hours	15,186	127,684		
Public Sector Work Crew Hours	72,653	331,317		
ADOT Crews Hours	10,405	62,821		
AZ CRIME VICTIMS				
Court Ordered Restitution Collected	\$163,157	\$866,202		
Victims' Compensation Collected	\$7,787	\$69,572		
Victim Notifications of Release	80	447		
INMATE HEALTH SERVICES				
Hospital Admissions		118		
Inmates With: HIV273 Active T	B0 Hepati	tis C…6,896		
Inmates Requiring Ongoing Mental Health Services6,360				

INMATE CONDUCT / INMATE GRIEVANCES

Inmate / Inmate Assaults	.25	Inmate Grievances	.622
Inmate / Staff Assault8	- (22	Pending decision)	
Assaults per 1000 Inmates0).237 -	· (Closed cases only)	

		DEC	EMBE	R 2022	
INMATE CO	MMITMENT	OFFENS	ES		
OFFENSE	US Citizens Cr	rim. Aliens	TOTAL	%	
Arson	145	8	153	0.5%	
Assault	4,510	185	4,695	13.9%	
Auto Theft	1,723	26	1,749	5.2%	
Burglary/Criminal Trespass	1,732	41	1,773	5.2%	
Child/Adult Abuse	267	17	284	0.8%	
Child Molestation	1,155	259	1,414	4.2%	
Criminal Damage	112	4	116	0.3%	
Domestic Violence	140	2	142	0.4%	
Drug Possession (All)	1,586	25	1,611	4.8%	
Marijuana Only	17	1	18	0.1%	
Drug Sales/Trafficking	3,564	561	4,125	12.2%	
DUI	850	83	933	2.8%	
Escape	96	1	97	0.3%	
Forgery	177	4	181	0.5%	
Fraud	150	5	155	0.5%	
Identity Theft	232	4	236	0.7%	
Kidnapping	1,038	156	1,194	3.5%	
Manslaughter/Neg. Homicide	758	64	822	2.4%	
Murder	2,990	352	3,342	9.9%	
Other	1,335	68	1,403	4.1%	
Rape/Sexual Assault	476	63	539	1.6%	
Robbery	2,939	133	3,072	9.1%	
Sex Offense	2,744	318	3,062	9.1%	
Theft	529	6	535	1.6%	
Trafficking in Stolen Property	369	4	373	1.1%	
Weapons Offense	1,752	34	1,786	5.3%	
TOTAL	31,386	2,424	33,810	100.0%	
%	92.8%	7.2%		100.0%	
INMATE C	RIMINAL H	ISTORY			
	US Citizens C		TOTAL	%	
Violent Offenders *	22,530	1,690	24,220	71.6%	
· Current	19,187	1,636	20,823	61.6%	
 Historical 	3,343	54	3,397	10.0%	
Non-Violent Offenders	8,856	734	9,590	28.4%	
TOTAL	31,386	2,424	33,810	100.0%	
* Total Violent Offenders; includes offenders of a non-violent statute who have used a weapon or caused an injury					
	US Citizens C	rim. Aliens	TOTAL	%	
Prior ADCRR Prison Term	16,406	375	16,781	49.6%	

	03 Cilizens C	US GIUZENS GIIII. Allens		/0	
Prior ADCRR Prison Term	16,406	375	16,781	49.6%	
First ADCRR Prison Term	14,980	2,049	17,029	50.4%	
TOTAL	31,386	2,424	33,810	100.0%	

The Arizona Department of Corrections Rehabilitation and Reentry

David Shinn, Director

CORRECTIONS AT A GLANCE



DECEMBER 2022

This report contains preliminary statistics as of the end of the month. Changes/updates will be posted on the ADCRR website. Please refe to the online reports for the most current data.

For further information, contact:

Arizona Department of Corrections Rehabilitation and Reentry 701 East Jefferson Street Phoenix, Arizona 85034 602-542-5497 https://corrections.az.gov/

https://corrections.az.gov/

This document is available in alternative formats by contacting Central Office Public Access: 602-542-5886

CORRECTIONS AT A GLANCE

ARIZONA DEPARTMENT	OF CORRECTIONS REHABILITATION &	& REENTRY
--------------------	---------------------------------	-----------

DECEMBER 2022

ADCRR CENSUS

*OP CAP: Operating Capacity Beds = Rated Beds + Temporary Beds

"OP CAP: Operating Capacity Beds = Rated Beds + Temporary Beds						
FACILITY	RATED	TEMP	OP CAP*	POP		
MALE - STATE						
ASPC-Douglas	1,805	140	1,945	1,377		
ASPC-Eyman	4,528	2,174	6,702	5,437		
ASPC-Phoenix	552	202	754	566		
ASPC-Lewis	5,093	870	5,963	3,207		
ASPC-Safford	1,703	160	1,863	1,276		
ASPC-Tucson	4,600	516	5,116	4,073		
ASPC-Winslow	1,626	0	1,626	853		
ASPC-Yuma	4,350	340	4,690	4,168		
STATE TOTAL	24,257	4,402	28,659	20,957		
PRIVATE TOTAL	10,606	562	11,168	9,738		
MALE - TOTAL	34,863	4,964	39,827	30,695		
FEMALE - STATE						
ASPC-Douglas	100	0	100	0		
ASPC-Lewis	11	0	11	0		
ASPC-Perryville	4,214	141	4,355	3,115		
FEMALE -TOTAL	4,325	141	4,466	3,115		
PRISON TOTAL	39,188	5,105	44,293	33,810		
COMMUNITY SUPERV	ISION OFFE	NDERS		5,156		
ADCRR TOTAL				38,966		
INMATE BED CA	PACITY &	POPULA	TION DET	AIL		
CATEGORY		MALE	FEMALE	TOTAL		
Operating Capacity Bec	ls	39.827	4,466	44,293		

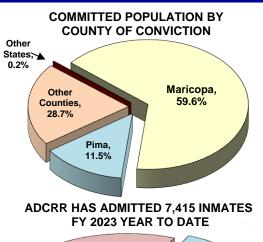
Operating Capacity Beds	39,827	4,466	44,293
Inmate Population	30,695	3,115	33,810
Temporary Beds	4,964	141	5,105
Actual Bed Surplus / (Deficit)	4,168	1,210	5,378
Month's Admissions	1,037	155	1,192
Month's Releases	1,013	172	1,185
Month's Growth	24	(17)	7

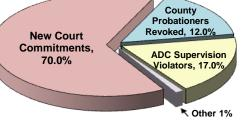
(*Releasees Served an Average of 35 months)

MONTHLY POPULATION CHANGE



Snap-shot of Population on Last Day of Each Month

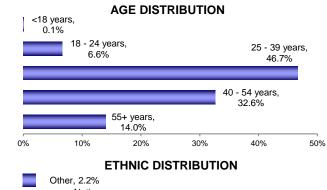


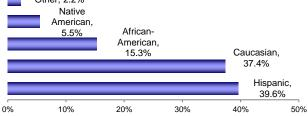


ADCRR HAS RELEASED 6,976 INMATES FY 2023 YEAR TO DATE



SPECIAL POPULATION GROUPS						
SENTENCE TY	PE	MALE	FEMALE	TOTAL		
Death Row		107	3	110		
Minors		19	0	19		
Veterans		1,645	19	1,664		
CITIZENSHIP / GENDER DISTRIBUTION						
	MALE	FEMALE	TOTAL	%		
US Citizens	28,343	3,043	31,386	92.8%		
Crim Aliens	2,352	72	2,424	7.2%		
TOTAL	30,695	3,115	33,810	100.0%		
%	90.8%	9.2%		100.0%		





TOTAL STAFF ASSAULTED PER 1000 INMATES



Through 12-31-22 ADCRR and Contract Beds**Closed cases only**

Assaults Assaults with Injury

TOTAL STAFF ASSAULTED



FY Assaults FY Assaults with Injury

ADCRR CONSTITUENT CONTACTS	1,191
ADCRR PERSONNEL ON MILITARY LEAVE	46
ADCRR PERSONNEL ON MILITARY STANDBY	55