JANUARY 2022 JANUARY 2022

INMATE PROGRAMS

ADCRR assesses recidivism risk and programming needs during intake. Assessment results, along with sentence structure are used to prioritize inmate programmatic goals and placement.

These figures represent a snapshot in time and do not include inmates who have already completed the programs.

	, ,	
Program Enrollment	Sub-Total	TOTAL
ADCRR Education		3,497
Functional Literacy	903	
High School Equivalency	1,636	
Special Education	51	
Career & Technical Education	907	
Tablet Based College		671
Addiction Treatment *		743
Sex Offender Treatment		229
Self-Improvement		1,771
Work Programs		17,958
Arizona Correctional Industries		
 Labor Contracts 	974	
 Owned & Operated 	654	
Intergovernmental Agreements	1,082	
Work Incentive Pay Program	15,248	
Total Program Enrollments **	•	24,869

Total Program Enrollments **

INMATE CONTRIBUTIONS / REPARATIONS

AZ COMMUNITY LABOR	This Month	FY YTD
Fire Crew Hours	8,780	105,885
Public Sector Work Crew Hours	47,398	429,765
ADOT Crews Hours	9,021	63,272
AZ CRIME VICTIMS		
Court Ordered Restitution Collected	\$129,158	\$1,162,863
Victims' Compensation Collected	\$8,855	\$67,814
Victim Notifications of Release	99	629

INMATE HEALTH SERVICES

Hospital Admissions		106
Inmates With: HIV217	Active TB0	Hepatitis C5,199
Inmates Requiring Ongoing	g Mental Health	Services8,491

INMATE CONDUCT / INMATE GRIEVANCES

Inmate / Inmate Assaults10	Inmate Grievances208
Inmate / Staff Assaults40	

INMATE COMMITMENT OFFENSES

INMATE COMMITMENT OFFENSES				
OFFENSE	JS Citizens C	rim. Aliens	TOTAL	%
Arson	141	5	146	0.4%
Assault	4,396	186	4,582	13.6%
Auto Theft	1,716	26	1,742	5.2%
Burglary/Criminal Trespass	1,835	40	1,875	5.6%
Child/Adult Abuse	265	15	280	0.8%
Child Molestation	1,204	278	1,482	4.4%
Criminal Damage	113	5	118	0.4%
Domestic Violence	109	2	111	0.3%
Drug Possession (All)	1,674	34	1,708	5.1%
Marijuana Only	27	2	29	0.1%
Drug Sales/Trafficking	3,432	514	3,946	11.7%
DUI	887	75	962	2.9%
Escape	105	1	106	0.3%
Forgery	208	-	208	0.6%
Fraud	185	3	188	0.6%
Identity Theft	269	5	274	0.8%
Kidnapping	1,053	168	1,221	3.6%
Manslaughter/Neg. Homicide	665	69	734	2.2%
Murder	2,919	359	3,278	9.7%
Other	1,313	72	1,385	4.1%
Rape/Sexual Assault	468	61	529	1.6%
Robbery	3,055	134	3,189	9.5%
Sex Offense	2,629	304	2,933	8.7%
Theft	555	8	563	1.7%
Trafficking in Stolen Property	412	5	417	1.2%
Weapons Offense	1,618	33	1,651	4.9%
TOTAL	31,253	2,404	33,657	100.0%
%	92.9%	7.1%		100.0%
INMATE CRIMINAL HISTORY				

	US Citizens Cr	im. Aliens	TOTAL	%
Violent Offenders *	22,169	1,707	23,876	70.9%
· Current	18,639	1,653	20,292	60.3%
· Historical	3,530	54	3,584	10.6%
Non-Violent Offenders	9,084	697	9,781	29.1%
TOTAL	31,253	2,404	33,657	100.0%

^{*} Total Violent Offenders; includes offenders of a non-violent statute who have used a weapon or caused an injury

	US Citizens Ci	ım. Aliens	TOTAL	%
Prior ADCRR Prison Term	16,584	378	16,962	50.4%
First ADCRR Prison Term	14,669	2,026	16,695	49.6%
TOTAL	31,253	2,404	33,657	100.0%

The Arizona Department of Corrections **Rehabilitation and Reentry**

David Shinn, Director

CORRECTIONS GLANCE



JANUARY 2022

This report contains preliminary statistics as of the end of the month. Changes/updates will be posted on the ADCRR website Please refer to the online reports for the most current data.

For further information, contact:

Arizona Department of Corrections Rehabilitation and Reentry 1601 West Jefferson Street Phoenix, Arizona 85007 602-542-5497

https://corrections.az.gov/

This document is available in alternative formats by contacting Central Office Public Access at: 602-542-5886

^{*}Seventy-eight percent of inmates assessed at intake have significant substance abuse histories.

^{**}Inmates may be enrolled in more than one program.

ADCRR CENSUS

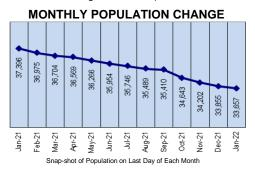
*OP CAP: Operating Capacity Beds = Rated Beds + Temporary Beds

FACILITY	RATED	TEMP	OP CAP*	POP
MALE - STATE				
ASPC-Douglas	1,805	140	1,945	1,247
ASPC-Eyman	3,984	1,833	5,817	5,308
ASPC-Florence	2,220	521	2,741	1,980
ASPC-Phoenix	552	180	732	627
ASPC-Lewis	5,093	870	5,963	4,720
ASPC-Safford	1,453	160	1,613	818
ASPC-Tucson	4,600	516	5,116	4,571
ASPC-Winslow	1,626	0	1,626	1,147
ASPC-Yuma	4,350	340	4,690	2,796
STATE TOTAL	25,683	4,560	30,243	23,214
PRIVATE TOTAL	7,900	662	8,562	7,351
MALE - TOTAL	33,583	5,222	38,805	30,565
FEMALE - STATE				
ASPC-Douglas	100	0	100	0
ASPC-Lewis	11	0	11	1
ASPC-Perryville	4,214	141	4,355	3,091
FEMALE -TOTAL	4,325	141	4,466	3,092
PRISON TOTAL	37,908	5,363	43,271	33,657
COMMUNITY SUPERV	ISION OFFE	NDERS		5,371
ADCRR TOTAL			•	39,028

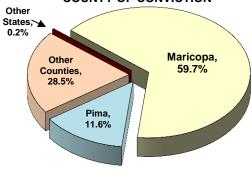
INMATE BED CAPACITY & POPULATION DETAIL

CATEGORY	MALE	FEMALE	TOTAL
Operating Capacity Beds	38,805	4,466	43,271
Inmate Population	30,565	3,092	33,657
Bed Surplus / (Deficit)	8,240	1,374	9,614
Month's Admissions	852	109	961
Month's Releases	1,028	131	1,159
Month's Growth	(176)	(22)	(198)

(*Releasees Served an Average of 34 months)



COMMITTED POPULATION BY COUNTY OF CONVICTION



ADCRR HAS ADMITTED 6,878 INMATES FY 2022 YEAR TO DATE



ADCRR HAS RELEASED 9,176 INMATES FY 2022 YEAR TO DATE

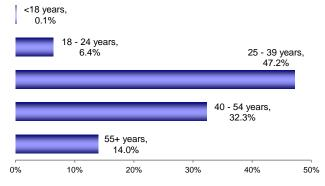


SPECIAL POPULATION GROUPS

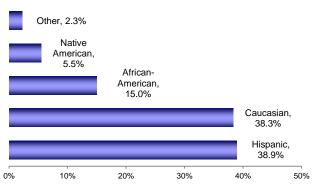
SENTENCE TYPE	MALE	FEMALE	TOTAL	
Death Row	109	3	112	
Minors	16	1	17	
Veterans	1,790	16	1,806	
CITIZENSHIP / GENDER DISTRIBUTION				

	MALE	FEMALE	TOTAL	%
US Citizens	28,237	3,016	31,253	92.9%
Crim Aliens	2,328	76	2,404	7.1%
TOTAL	30,565	3,092	33,657	100.0%
%	90.8%	9.2%		100.0%

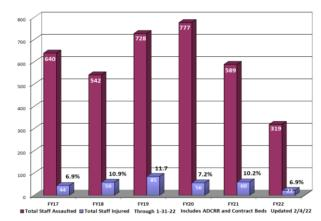
AGE DISTRIBUTION



ETHNIC DISTRIBUTION



TOTAL STAFF ASSAULTED - WITH INJURY



ADCRR CONSTITUENT CONTACTS	1,580
ADCRR PERSONNEL ON MILITARY LEAVE	76
ADCRR PERSONNEL ON MILITARY STANDBY	60