JULY 2022

INMATE PROGRAMS

ADCRR assesses recidivism risk and programming needs during intake. Assessment results, along with sentence structure are used to prioritize inmate programmatic goals and placement.

These figures represent a snapshot in time and do not include inmates who have already completed the programs.

Program Enrollment	Sub-Total	TOTAL
ADCRR Education		3,776
Functional Literacy	1,207	
High School Equivalency	1,407	
Special Education	36	
Career & Technical Education	1,126	
Tablet Based College		485
Addiction Treatment *		495
Sex Offender Treatment		251
Self-Improvement		2,102
Work Programs		17,474
Arizona Correctional Industries		
Labor Contracts	1,041	
 Owned & Operated 	666	
Intergovernmental Agreements	1,132	
Work Incentive Pay Program	14,635	
Total Program Enrollments **		24,583

*83.4% of inmates assessed at intake have significant substance abuse histories. **Inmates may be enrolled in more than one program.

INMATE CONTRIBUTIONS / REPARATIONS

AZ COMMUNITY LABOR	This Month	FY YTD
Fire Crew Hours	25,555	25,555
Public Sector Work Crew Hours	48,897	48,897
ADOT Crews Hours	8,645	8,645
AZ CRIME VICTIMS		
Court Ordered Restitution Collected	\$125,927	\$125,927
Victims' Compensation Collected	\$13,810	\$13,810
Victim Notifications of Release	76	76
INMATE HEALTH S	ERVICES	
Hospital Admissions		119
Inmates With: HIV199 Active T	B0 Hepatit	tis C…4,877
Inmates Requiring Ongoing Mental	Health Service	s7,224

INMATE CONDUCT / INMATE GRIEVANCES

Inmate / Inmate Assaults	18	Inmate Grievances	.387
Inmate / Staff Assault	16 - (24	Pending decision)	
Assaults per 1000 Inmates	.0.480 -	(Closed cases only)	

			JUL	r 2022
INMATE CO	MMITMENT	OFFENS	ES	
OFFENSE	US Citizens C	rim. Aliens	TOTAL	%
Arson	147	8	155	0.5%
Assault	4,453	183	4,636	13.9%
Auto Theft	1,698	23	1,721	5.2%
Burglary/Criminal Trespass	1,743	33	1,776	5.3%
Child/Adult Abuse	265	15	280	0.8%
Child Molestation	1,187	261	1,448	4.3%
Criminal Damage	112	5	117	0.4%
Domestic Violence	118	4	122	0.4%
Drug Possession (All)	1,512	35	1,547	4.6%
Marijuana Only	25	1	26	0.1%
Drug Sales/Trafficking	3,449	541	3,990	12.0%
DUI	846	73	919	2.8%
Escape	99	2	101	0.3%
Forgery	201	4	205	0.6%
Fraud	156	6	162	0.5%
Identity Theft	256	3	259	0.8%
Kidnapping	1,021	162	1,183	3.5%
Manslaughter/Neg. Homicide	707	66	773	2.3%
Murder	2,926	357	3,283	9.9%
Other	1,311	64	1,375	4.1%
Rape/Sexual Assault	464	65	529	1.6%
Robbery	2,985	126	3,111	9.3%
Sex Offense	2,710	313	3,023	9.1%
Theft	523	8	531	1.6%
Trafficking in Stolen Property	388	6	394	1.2%
Weapons Offense	1,624	36	1,660	5.0%
TOTAL	30,926	2,400	33,326	100.0%
%	92.8%	7.2%		100.0%
INMATE C	RIMINAL H	ISTORY		
	US Citizens C	rim. Aliens	TOTAL	%
Violent Offenders *	22,185	1,687	23,872	71.6%
· Current	18,874	1,639	20,513	61.6%
· Historical	3,311	48	3,359	10.1%
Non-Violent Offenders	8,741	713	9,454	28.4%
TOTAL	30,926	2,400	33,326	100.0%
* Total Violent Offenders; includ have used a weapon or cause		f a non-viol	ent statute	e who
	US Citizens C	rim. Aliens	TOTAL	%
Prior ADCRR Prison Term	16,196	365	16,561	49.7%
	4 4 700	0.005	40 705	50.00/

14,730

30,926

2,035

2,400

16,765

33,326

50.3%

100.0%

First ADCRR Prison Term

TOTAL

ILI Y 2022

The Arizona Department of Corrections Rehabilitation and Reentry

David Shinn, Director

CORRECTIONS AT A GLANCE





This report contains preliminary statistics as of the end of the month. Changes/updates will be posted on the ADCRR website. Please refe to the online reports for the most current data.

For further information, contact:

Arizona Department of Corrections Rehabilitation and Reentry 1601 West Jefferson Street Phoenix, Arizona 85007 602-542-5497

https://corrections.az.gov/

This document is available in alternative formats by contacting Central Office Public Access at: 602-542-5886

CORRECTIONS AT A GLANCE

ARIZONA DEPARTMENT OF CORRECTIONS REHABILITATION & REENTRY

JULY 2022

ADCRR CENSUS

*OP CAP: Operating Capacity Beds = Rated Beds + Temporary Beds

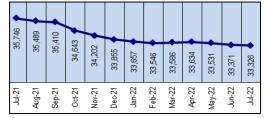
FACILITY	RATED	TEMP	OP CAP*	POP		
MALE - STATE						
ASPC-Douglas	1,805	140	1,945	1,196		
ASPC-Eyman	4,528	2,254	6,782	5,815		
ASPC-Florence	0	0	0	0		
ASPC-Phoenix	552	202	754	549		
ASPC-Lewis	5,093	870	5,963	4,436		
ASPC-Safford	1,703	160	1,863	1,235		
ASPC-Tucson	4,600	516	5,116	4,348		
ASPC-Winslow	1,626	0	1,626	863		
ASPC-Yuma	4,350	340	4,690	3,913		
STATE TOTAL	24,257	4,482	28,739	22,355		
PRIVATE TOTAL	10,606	562	11,168	7,918		
MALE - TOTAL	34,863	5,044	39,907	30,273		
FEMALE - STATE						
ASPC-Douglas	100	0	100	0		
ASPC-Lewis	11	0	11	1		
ASPC-Perryville	4,214	141	4,355	3,052		
FEMALE -TOTAL	4,325	141	4,466	3,053		
PRISON TOTAL	39,188	5,185	44,373	33,326		
COMMUNITY SUPERVI	SION OFFE	NDERS		5,193		
ADCRR TOTAL 38						

INMATE BED CAPACITY & POPULATION DETAIL

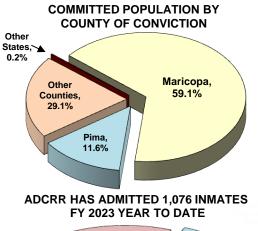
CATEGORY	MALE	FEMALE	TOTAL
Operating Capacity Beds	39,907	4,466	44,373
Inmate Population	30,273	3,053	33,326
Temporary Beds	5,044	141	5,185
Actual Bed Surplus / (Deficit)	4,590	1,272	5,862
Month's Admissions	947	129	1,076
Month's Releases	982	139	1,121
Month's Growth	(35)	(10)	(45)

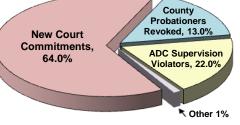
(*Releasees Served an Average of 36 months)

MONTHLY POPULATION CHANGE



Snap-shot of Population on Last Day of Each Month

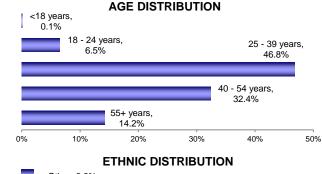


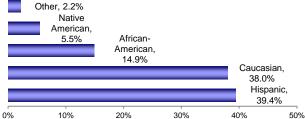


ADCRR HAS RELEASED 1,121 INMATES FY 2023 YEAR TO DATE

Α	DMI	SSIC	NS	DUE	Е ТО	TEC	CHN	CAL	VIC	DLAT	ION	S
227	213	222	186	194	206	214	220	224	218	241	230	232
Jul-21	Aug-21	Sep-21	Oct-21	Nov-21	Dec-21	Jan-22	Feb-22	Mar-22	Apr-22	May-22	Jun-22	Jul-22

SPECIAL POPULATION GROUPS							
SENTENCE TY	PE	MALE	FEMALE	TOTAL			
Death Row		108	3	111			
Minors		24	0	24			
Veterans		1,684	19	1,703			
CITIZENSHIP / GENDER DISTRIBUTION							
	MALE	FEMALE	TOTAL	%			
US Citizens	27,955	2,971	30,926	92.8%			
Crim Aliens	2,318	82	2,400	7.2%			
TOTAL	30,273	3,053	33,326	100.0%			
%	90.8%	9.2%		100.0%			





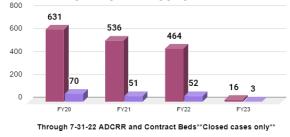
TOTAL STAFF ASSAULTED PER 1000 INMATES



Through 7-31-22 ADCRR and Contract Beds**Closed cases only**

Assaults Assaults with Injury

TOTAL STAFF ASSAULTED



FY Assaults FY Assaults with Injury

ADCRR CONSTITUENT CONTACTS	1,490
ADCRR PERSONNEL ON MILITARY LEAVE	65
ADCRR PERSONNEL ON MILITARY STANDBY	66