JUNE 2022 JUNE 2022

INMATE PROGRAMS

ADCRR assesses recidivism risk and programming needs during intake. Assessment results, along with sentence structure are used to prioritize inmate programmatic goals and placement.

These figures represent a snapshot in time and do not include inmates who have already completed the programs.

Program Enrollment	Sub-Total	TOTAL
ADCRR Education		3,679
Functional Literacy	1,167	
High School Equivalency	1,504	
Special Education	44	
Career & Technical Education	964	
Tablet Based College		510
Addiction Treatment *		561
Sex Offender Treatment		246
Self-Improvement		1,759
Work Programs		17,362
Arizona Correctional Industries		
 Labor Contracts 	1,025	
 Owned & Operated 	687	
Intergovernmental Agreements	1,191	
Work Incentive Pay Program	14,459	
Total Program Enrollments **	-	24,117

^{*84.3%} of inmates assessed at intake have significant substance abuse histories. **Inmates may be enrolled in more than one program.

INMATE CONTRIBUTIONS / REPARATIONS

This Month	FY YTD				
41,818	260,822				
46,404	683,629				
11,766	121,836				
AZ CRIME VICTIMS					
\$154,816	\$1,921,443				
\$12,594	\$132,930				
53	1,032				
INMATE HEALTH SERVICES					
	111				
Inmates With: HIV198 Active TB0 Hepatitis C4,875					
Health Service	ces7,435				
	11,766 \$154,816 \$12,594 53 ERVICES				

INMATE CONDUCT / INMATE GRIEVANCES

Inmate / Inmate Assaults	13 Inmate 0	Grievances402
Inmate / Staff Assault9	(11 Pending	decision)
Assaults per 1000 Inmates0	270 - (Closed	cases only)

INMATE COMMITMENT OFFENSES				
OFFENSE US Citizens Crim. Aliens TOTAL				
Arson	146	8	154	0.5%
Assault	4,457	184	4,641	13.9%
Auto Theft	1,693	23	1,716	5.1%
Burglary/Criminal Trespass	1,739	35	1,774	5.3%
Child/Adult Abuse	264	15	279	0.8%
Child Molestation	1,196	268	1,464	4.4%
Criminal Damage	101	5	106	0.3%
Domestic Violence	119	4	123	0.4%
Drug Possession (All)	1,518	32	1,550	4.6%
Marijuana Only	24	1	25	0.1%
Drug Sales/Trafficking	3,444	543	3,987	11.9%
DUI	862	75	937	2.8%
Escape	98	2	100	0.3%
Forgery	199	2	201	0.6%
Fraud	161	5	166	0.5%
Identity Theft	253	4	257	0.8%
Kidnapping	1,024	164	1,188	3.6%
Manslaughter/Neg. Homicide	701	66	767	2.3%
Murder	2,920	359	3,279	9.8%
Other	1,323	63	1,386	4.2%
Rape/Sexual Assault	460	65	525	1.6%
Robbery	3,005	127	3,132	9.4%
Sex Offense	2,695	311	3,006	9.0%
Theft	528	7	535	1.6%
Trafficking in Stolen Property	394	5	399	1.2%
Weapons Offense	1,639	35	1,674	5.0%
TOTAL	30,963	2,408	33,371	100.0%
%	92.8%	7.2%		100.0%
INMATE C	RIMINAL	HISTORY		
	US Citizens		TOTAL	%
Violent Offenders *	22,185	1,698	23,883	71.6%
Current	10 05/	1 650	20 504	61 /10/

	US Citizens Crim. Aliens		TOTAL	%
Violent Offenders *	22,185	1,698	23,883	71.6%
· Current	18,854	1,650	20,504	61.4%
· Historical	3,331	48	3,379	10.1%
Non-Violent Offenders	8,778	710	9,488	28.4%
TOTAL	30,963	2,408	33,371	100.0%

^{*} Total Violent Offenders; includes offenders of a non-violent statute who have used a weapon or caused an injury

	US Citizens Crim. Aliens		TOTAL	<u></u>
Prior ADCRR Prison Term	16,272	370	16,642	49.9%
First ADCRR Prison Term	14,691	2,038	16,729	50.1%
TOTAL	30,963	2,408	33,371	100.0%

The Arizona Department of Corrections Rehabilitation and Reentry

David Shinn, Director

CORRECTIONS AT A GLANCE



JUNE 2022

This report contains preliminary statistics as of the end of the month. Changes/updates will be posted on the ADCRR website. Please refeto to the online reports for the most current data.

For further information, contact:

Arizona Department of Corrections Rehabilitation and Reentry 1601 West Jefferson Street Phoenix, Arizona 85007 602-542-5497

https://corrections.az.gov/

This document is available in alternative formats by contacting Central Office Public Access at: 602-542-5886

ADCRR CENSUS

*OP CAP: Operating Capacity Beds = Rated Beds + Temporary Beds

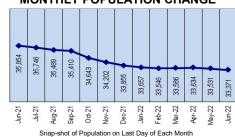
Of OAI. Operating Capacity beds - Nated beds - Temporary beds					
FACILITY	RATED	TEMP	OP CAP*	POP	
MALE - STATE		•	•		
ASPC-Douglas	1,805	140	1,945	1,242	
ASPC-Eyman	3,984	1,833	5,817	5,336	
ASPC-Florence	794	421	1,215	887	
ASPC-Phoenix	552	202	754	585	
ASPC-Lewis	5,093	870	5,963	4,588	
ASPC-Safford	1,453	160	1,613	949	
ASPC-Tucson	4,600	516	5,116	4,421	
ASPC-Winslow	1,626	0	1,626	848	
ASPC-Yuma	4,350	340	4,690	3,475	
STATE TOTAL	24,257	4,482	28,739	22,331	
PRIVATE TOTAL	10,606	662	11,268	7,977	
MALE - TOTAL	34,863	5,144	40,007	30,308	
FEMALE - STATE					
ASPC-Douglas	100	0	100	0	
ASPC-Lewis	11	0	11	0	
ASPC-Perryville	4,214	141	4,355	3,063	
FEMALE -TOTAL	4,325	141	4,466	3,063	
PRISON TOTAL	39,188	5,285	44,473	33,371	
COMMUNITY SUPERV	ISION OFFE	NDERS		5,265	
ADCRR TOTAL				38,636	

INMATE BED CAPACITY & POPULATION DETAIL

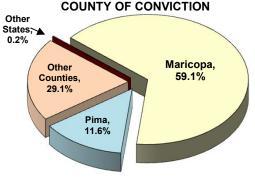
CATEGORY	MALE	FEMALE	TOTAL
Operating Capacity Beds	40,007	4,466	44,473
Inmate Population	30,308	3,063	33,371
Temporary Beds	5,144	141	5,285
Actual Bed Surplus / (Deficit)	4,555	1,262	5,817
Month's Admissions	896	131	1,027
Month's Releases	1,037	150	1,187
Month's Growth	(141)	(19)	(160)

(*Releasees Served an Average of 35 months)

MONTHLY POPULATION CHANGE



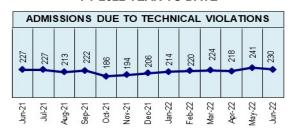
COMMITTED POPULATION BY



ADCRR HAS ADMITTED 12,362 INMATES FY 2022 YEAR TO DATE



ADCRR HAS RELEASED 14,945 INMATES FY 2022 YEAR TO DATE



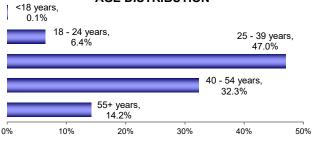
SPECIAL POPULATION GROUPS

SENTENCE TYPE	MALE	FEMALE	TOTAL
Death Row	108	3	111
Minors	26	0	26
Veterans	1,717	19	1,736

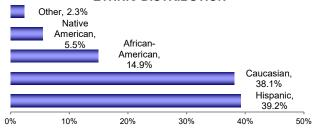
CITIZENSHIP / GENDER DISTRIBUTION

	MALE	FEMALE	TOTAL	%
US Citizens	27,982	2,981	30,963	92.8%
Crim Aliens	2,326	82	2,408	7.2%
TOTAL	30,308	3,063	33,371	100.0%
%	90.8%	9.2%		100.0%

AGE DISTRIBUTION



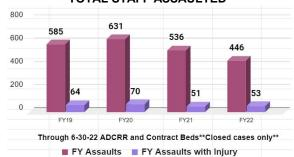
ETHNIC DISTRIBUTION



TOTAL STAFF ASSAULTED PER 1000 INMATES



TOTAL STAFF ASSAULTED



ADCRR CONSTITUENT CONTACTS 1,532
ADCRR PERSONNEL ON MILITARY LEAVE 68
ADCRR PERSONNEL ON MILITARY STANDBY 67