MARCH 2022 MARCH 2022

INMATE PROGRAMS

ADCRR assesses recidivism risk and programming needs during intake. Assessment results, along with sentence structure are used to prioritize inmate programmatic goals and placement.

These figures represent a snapshot in time and do not include inmates who have already completed the programs.

Program Enrollment	Sub-Total	TOTAL
ADCRR Education		3,725
Functional Literacy	1,045	
High School Equivalency	1,643	
Special Education	49	
Career & Technical Education	988	
Tablet Based College		619
Addiction Treatment *		664
Sex Offender Treatment		241
Self-Improvement		1,881
Work Programs		17,753
Arizona Correctional Industries		
 Labor Contracts 	1,011	
 Owned & Operated 	638	
Intergovernmental Agreements	1,076	
Work Incentive Pay Program	15,028	

Total Program Enrollments ** 24,883

INMATE CONTRIBUTIONS / REPARATIONS

AZ COMMUNITY LABOR	This Month	FY YTD			
Fire Crew Hours	25,481	145,001			
Public Sector Work Crew Hours	50,247	528,822			
ADOT Crews Hours	12,190	85,748			
AZ CRIME VICTIMS					
Court Ordered Restitution Collected	\$151,904	\$1,442,210			
Victims' Compensation Collected	\$12,470	\$90,007			
Victim Notifications of Release	99	807			
INMATE HEALTH SERVICES					
Hospital Admissions		92			
Inmates With: HIV211 Active	TB0 Hepa	atitis C5,075			
Inmates Requiring Ongoing Mental Health Services8,072					

INMATE CONDUCT / INMATE GRIEVANCES

Inmate / Inmate Assaults28	Inmate Grievances377
Inmate / Staff Assault14 - (3	32 Pending decision)
Assaults per 1000 Inmates0.417	- (Closed cases only)

INMATE COMMITMENT OFFENSES

INMATE COMMITMENT OFFENSES					
OFFENSE	US Citizens C	rim. Aliens	TOTAL	%	
Arson	145	5	150	0.4%	
Assault	4,464	185	4,649	13.8%	
Auto Theft	1,707	24	1,731	5.2%	
Burglary/Criminal Trespass	1,785	40	1,825	5.4%	
Child/Adult Abuse	268	14	282	0.8%	
Child Molestation	1,202	275	1,477	4.4%	
Criminal Damage	107	5	112	0.3%	
Domestic Violence	110	2	112	0.3%	
Drug Possession (All)	1,629	37	1,666	5.0%	
Marijuana Only	25	2	27	0.1%	
Drug Sales/Trafficking	3,444	522	3,966	11.8%	
DUI	867	75	942	2.8%	
Escape	102	1	103	0.3%	
Forgery	205	1	206	0.6%	
Fraud	180	4	184	0.5%	
Identity Theft	262	4	266	0.8%	
Kidnapping	1,034	169	1,203	3.6%	
Manslaughter/Neg. Homicide	668	68	736	2.2%	
Murder	2,923	359	3,282	9.8%	
Other	1,312	72	1,384	4.1%	
Rape/Sexual Assault	467	63	530	1.6%	
Robbery	3,015	131	3,146	9.4%	
Sex Offense	2,655	309	2,964	8.8%	
Theft	544	6	550	1.6%	
Trafficking in Stolen Property	402	5	407	1.2%	
Weapons Offense	1,653	33	1,686	5.0%	
TOTAL	31,175	2,411	33,586	100.0%	
%	92.8%	7.2%		100.0%	
INMATE CRIMINAL HISTORY					

	US Citizens Crim. Aliens		TOTAL	<u></u>
Violent Offenders *	22,202	1,707	23,909	71.2%
· Current	18,754	1,653	20,407	60.8%
· Historical	3,448	54	3,502	10.4%
Non-Violent Offenders	8,973	704	9,677	28.8%
TOTAL	31,175	2,411	33,586	100.0%

^{*} Total Violent Offenders; includes offenders of a non-violent statute who have used a weapon or caused an injury

	US Citizens Ci	rim. Aliens	TOTAL	%
Prior ADCRR Prison Term	16,481	372	16,853	50.2%
First ADCRR Prison Term	14,694	2,039	16,733	49.8%
TOTAL	31,175	2,411	33,586	100.0%

The Arizona Department of Corrections Rehabilitation and Reentry

David Shinn, Director

CORRECTIONS AT A GLANCE



MARCH 2022

This report contains preliminary statistics as of the end of the month. Changes/updates will be posted on the ADCRR website Please refer to the online reports for the most current data.

For further information, contact:

Arizona Department of Corrections Rehabilitation and Reentry 1601 West Jefferson Street Phoenix, Arizona 85007 602-542-5497

https://corrections.az.gov/

This document is available in alternative formats by contacting Central Office Public Access at: 602-542-5886

^{*}Eighty-two percent of inmates assessed at intake have significant substance abuse histories.

^{**}Inmates may be enrolled in more than one program.

ADCRR CENSUS

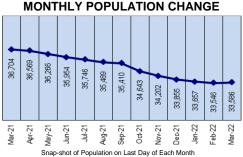
*OP CAP: Operating Capacity Beds = Rated Beds + Temporary Beds

FACILITY	RATED		OP CAP*	POP
MALE - STATE				
ASPC-Douglas	1,805	140	1,945	1,213
ASPC-Eyman	3,984	1,833	5,817	5,266
ASPC-Florence	2,220	521	2,741	1,902
ASPC-Phoenix	552	180	732	490
ASPC-Lewis	5,093	870	5,963	4,764
ASPC-Safford	1,453	160	1,613	947
ASPC-Tucson	4,600	516	5,116	4,500
ASPC-Winslow	1,626	0	1,626	1,126
ASPC-Yuma	4,350	340	4,690	2,986
STATE TOTAL	25,683	4,560	30,243	23,194
PRIVATE TOTAL	7,900	662	8,562	7,317
MALE - TOTAL	33,583	5,222	38,805	30,511
FEMALE - STATE				
ASPC-Douglas	100	0	100	0
ASPC-Lewis	11	0	11	0
ASPC-Perryville	4,214	141	4,355	3,075
FEMALE -TOTAL	4,325	141	4,466	3,075
PRISON TOTAL	37,908	5,363	43,271	33,586
COMMUNITY SUPERV	ISION OFFE	NDERS		5,377
ADCRR TOTAL				38,963

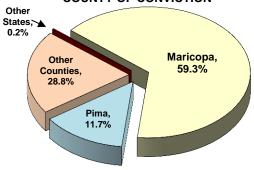
INMATE BED CAPACITY & POPULATION DETAIL

CATEGORY	MALE	FEMALE	TOTAL
Operating Capacity Beds	38,805	4,466	43,271
Inmate Population	30,511	3,075	33,586
Bed Surplus / (Deficit)	8,294	1,391	9,685
Month's Admissions	1,075	143	1,218
Month's Releases	1,022	156	1,178
Month's Growth	53	(13)	40

(*Releasees Served an Average of 34 months)



COMMITTED POPULATION BY COUNTY OF CONVICTION



ADCRR HAS ADMITTED 9,018 INMATES FY 2022 YEAR TO DATE



ADCRR HAS RELEASED 11,387 INMATES FY 2022 YEAR TO DATE

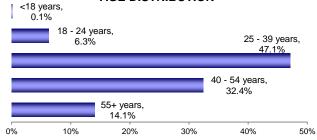


SPECIAL POPULATION GROUPS

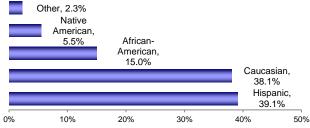
SENTENCE TYPE	MALE	FEMALE	TOTAL
Death Row	109	3	112
Minors	21	0	21
Veterans	1,769	17	1,786
CITIZENSHIP /	GENDER DIST	TRIBUTION	

	MALE	FEMALE	TOTAL	%
US Citizens	28,176	2,999	31,175	92.8%
Crim Aliens	2,335	76	2,411	7.2%
TOTAL	30,511	3,075	33,586	100.0%
%	90.8%	9.2%		100.0%

AGE DISTRIBUTION



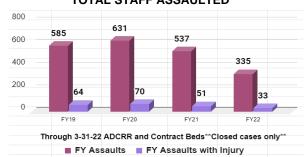
ETHNIC DISTRIBUTION



TOTAL STAFF ASSAULTED PER 1000 INMATES



TOTAL STAFF ASSAULTED



ADCRR CONSTITUENT CONTACTS 1.596 ADCRR PERSONNEL ON MILITARY LEAVE 70 ADCRR PERSONNEL ON MILITARY STANDBY 65