MAY 2022 MAY 2022

24,251

FY YTD

INMATE PROGRAMS

ADCRR assesses recidivism risk and programming needs during intake. Assessment results, along with sentence structure are used to prioritize inmate programmatic goals and placement.

These figures represent a snapshot in time and do not include inmates who have already completed the programs.

Program Enrollment	Sub-Total	TOTAL
ADCRR Education		3,694
Functional Literacy	1,126	
High School Equivalency	1,523	
Special Education	45	
Career & Technical Education	1,000	
Tablet Based College		545
Addiction Treatment *		561
Sex Offender Treatment		231
Self-Improvement		1,712
Work Programs		17,508
Arizona Correctional Industries		
 Labor Contracts 	1,039	
 Owned & Operated 	704	
Intergovernmental Agreements	1,130	
Work Incentive Pay Program	14,635	

Total Program Enrollments **

AZ COMMUNITY LABOR

*85% of inmates assessed at intake have significant substance abuse histories. **Inmates may be enrolled in more than one program.

INMATE CONTRIBUTIONS / REPARATIONS

This Month

Fire Crew Hours	33,657	219,004
Public Sector Work Crew Hours	56,504	637,225
ADOT Crews Hours	11,476	110,070
AZ CRIME VICTIMS		
Court Ordered Restitution Collected	\$160,995	\$1,766,627
Victims' Compensation Collected	\$11,842	\$120,336
Victim Notifications of Release	96	979
INMATE HEALTH S	ERVICES	
Hospital Admissions		103
Inmates With: HIV228 Active T	В0 Нера	titis C…5,397
Inmates Requiring Ongoing Mental	Health Service	es 7 646

INMATE CONDUCT / INMATE GRIEVANCES

Inmate / Inmate Assaults19	Inmate Grievances365
Inmate / Staff Assault8 - (19	Pending decision)
Assaults per 1000 Inmates0.239	- (Closed cases only)

INMATE COMMITMENT OFFENSES

OFFENSE US Citizens Crim. Aliens TOTAL						
Arson	148	7	155	0.5%		
Assault	4,466	186	4,652	13.9%		
Auto Theft	1,703	24	1,727	5.2%		
Burglary/Criminal Trespass	1,775	36	1,811	5.4%		
Child/Adult Abuse	268	15	283	0.8%		
Child Molestation	1,198	268	1,466	4.4%		
Criminal Damage	104	6	110	0.3%		
Domestic Violence	116	4	120	0.4%		
Drug Possession (All)	1,554	36	1,590	4.7%		
Marijuana Only	23	2	25	0.1%		
Drug Sales/Trafficking	3,463	530	3,993	11.9%		
DUI	870	76	946	2.8%		
Escape	101	1	102	0.3%		
Forgery	204	2	206	0.6%		
Fraud	164	4	168	0.5%		
Identity Theft	257	4	261	0.8%		
Kidnapping	1,025	167	1,192	3.6%		
Manslaughter/Neg. Homicide	690	67	757	2.3%		
Murder	2,943	357	3,300	9.8%		
Other	1,320	69	1,389	4.1%		
Rape/Sexual Assault	465	64	529	1.6%		
Robbery	3,015	128	3,143	9.4%		
Sex Offense	2,673	310	2,983	8.9%		
Theft	528	7	535	1.6%		
Trafficking in Stolen Property	400	5	405	1.2%		
Weapons Offense	1,648	35	1,683	5.0%		
TOTAL	31,121	2,410	33,531	100.0%		
%	92.8%	7.2%		100.0%		
INMATE CRIMINAL HISTORY						

	US Citizens Crim. Aliens		TOTAL	%
Violent Offenders *	22,256	1,705	23,961	71.5%
· Current	18,864	1,655	20,519	61.2%
· Historical	3,392	50	3,442	10.3%
Non-Violent Offenders	8,865	705	9,570	28.5%
TOTAL	31,121	2,410	33,531	100.0%

^{*} Total Violent Offenders; includes offenders of a non-violent statute who have used a weapon or caused an injury

	US Citizens Crim. Aliens		TOTAL	%
Prior ADCRR Prison Term	16,400	373	16,773	50.0%
First ADCRR Prison Term	14,721	2,037	16,758	50.0%
TOTAL	31,121	2,410	33,531	100.0%

The Arizona Department of Corrections Rehabilitation and Reentry

David Shinn, Director

CORRECTIONS AT A GLANCE



MAY 2022

This report contains preliminary statistics as of the end of the month Changes/updates will be posted on the ADCRR website. Please refeto the online reports for the most current data.

For further information, contact:

Arizona Department of Corrections Rehabilitation and Reentry 1601 West Jefferson Street Phoenix, Arizona 85007 602-542-5497

https://corrections.az.gov/

This document is available in alternative formats by contacting Central Office Public Access at: 602-542-5886

50%

ADCRR CENSUS

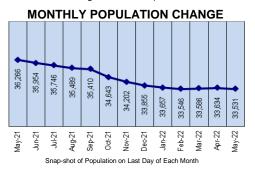
*OP CAP: Operating Capacity Beds = Rated Beds + Temporary Beds

FACILITY	RATED		OP CAP*	POP
MALE - STATE				
ASPC-Douglas	1,805	140	1,945	1,252
ASPC-Eyman	3,984	1,833	5,817	5,416
ASPC-Florence	794	421	1,215	902
ASPC-Phoenix	552	202	754	527
ASPC-Lewis	5,093	870	5,963	4,589
ASPC-Safford	1,453	160	1,613	916
ASPC-Tucson	4,600	516	5,116	4,429
ASPC-Winslow	1,626	0	1,626	1,004
ASPC-Yuma	4,350	340	4,690	3,441
STATE TOTAL	24,257	4,482	28,739	22,476
PRIVATE TOTAL	10,606	662	11,268	7,973
MALE - TOTAL	34,863	5,144	40,007	30,449
FEMALE - STATE				
ASPC-Douglas	100	0	100	0
ASPC-Lewis	11	0	11	0
ASPC-Perryville	4,214	141	4,355	3,082
FEMALE -TOTAL	4,325	141	4,466	3,082
PRISON TOTAL	39,188	5,285	44,473	33,531
COMMUNITY SUPERVISION OFFENDERS				5,293
ADCRR TOTAL				38,824

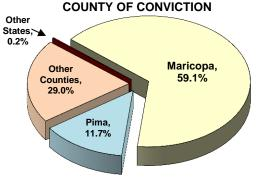
INMATE BED CAPACITY & POPULATION DETAIL

CATEGORY	MALE	FEMALE	TOTAL
Operating Capacity Beds	40,007	4,466	44,473
Inmate Population	30,449	3,082	33,531
Bed Surplus / (Deficit)	9,558	1,384	10,942
Month's Admissions	982	163	1,145
Month's Releases	1,093	155	1,248
Month's Growth	(111)	8	(103)

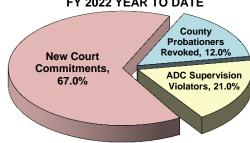
(*Releasees Served an Average of 35 months)



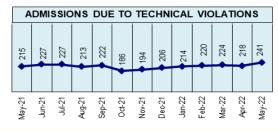




ADCRR HAS ADMITTED 11,335 INMATES FY 2022 YEAR TO DATE



ADCRR HAS RELEASED 13,759 INMATES FY 2022 YEAR TO DATE



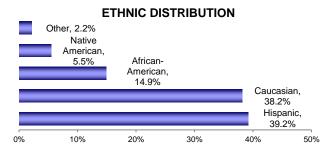
SPECIAL POPULATION GROUPS

SENTENCE TYPE	MALE	FEMALE	TOTAL
Death Row	109	3	112
Minors	28	0	28
Veterans	1,726	18	1,744
CITIZENSHIP / GE	ENDER DIS	TRIBUTION	
MALE	FEMALE	TOTAL	%

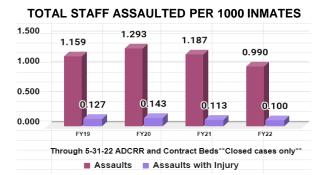
	MALE	FEMALE	TOTAL	%
US Citizens	28,117	3,004	31,121	92.8%
Crim Aliens	2,332	78	2,410	7.2%
TOTAL	30,449	3,082	33,531	100.0%
%	90.8%	9.2%		100.0%

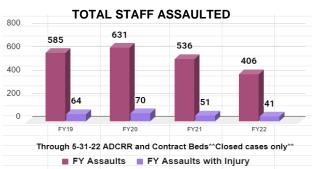
30%

40%



10%





ADCRR CONSTITUENT CONTACTS	1,549
ADCRR PERSONNEL ON MILITARY LEAVE	72
ADCRR PERSONNEL ON MILITARY STANDBY	65