NOVEMBER 2022 NOVEMBER 2022

INMATE PROGRAMS

ADCRR assesses recidivism risk and programming needs during intake. Assessment results, along with sentence structure are used to prioritize inmate programmatic goals and placement.

These figures represent a snapshot in time and do not include inmates who have already completed the programs.

Program Enrollment	Sub-Total	TOTAL
ADCRR Education		3,924
Functional Literacy	1,355	
High School Equivalency	1,463	
Special Education	36	
Career & Technical Education	1,070	
Tablet Based College		403
Addiction Treatment *		716
Sex Offender Treatment		248
Self-Improvement		2,177
Work Programs		17,682
Arizona Correctional Industries		
 Labor Contracts 	903	
 Owned & Operated 	619	
Intergovernmental Agreements	1,211	
Work Incentive Pay Program	14,949	
Total Program Enrollments **		25,150

^{*80.4%} of inmates assessed at intake have significant substance abuse histories. **Inmates may be enrolled in more than one program.

INMATE COMMUNITY RESTITUTION

AZ COMMUNITY PROJECTS	This Month	FY YTD				
Fire Crew Hours	23,051	112,498				
Public Sector Work Crew Hours	69,645	258,664				
ADOT Crews Hours	10,513	52,416				
AZ CRIME VICTIMS						
Court Ordered Restitution Collected	\$155,841	\$703,045				
Victims' Compensation Collected	\$9,726	\$61,786				
Victim Notifications of Release	85	367				
INMATE HEALTH S	INMATE HEALTH SERVICES					
Hospital Admissions		135				
Inmates With: HIV258 Active T	B0 Hepati	tis C…6,485				
Inmates Requiring Ongoing Mental	Health Service	s6,530				

INMATE CONDUCT / INMATE GRIEVANCES

Inmate / Inmate Assaults26	Inmate Grievances579
Inmate / Staff Assault6 - (19	Pending decision)
Assaults per 1000 Inmates0.177	- (Closed cases only)

INMATE COMMITMENT OFFENSES

OFFENSE US Citizens Crim. Aliens TOTAL						
Arson	148	8	156	0.5%		
Assault	4,518	186	4,704	13.9%		
Auto Theft	1,728	23	1,751	5.2%		
Burglary/Criminal Trespass	1,733	40	1,773	5.2%		
Child/Adult Abuse	262	17	279	0.8%		
Child Molestation	1,155	261	1,416	4.2%		
Criminal Damage	115	5	120	0.4%		
Domestic Violence	136	4	140	0.4%		
Drug Possession (All)	1,588	25	1,613	4.8%		
Marijuana Only	17	1	18	0.1%		
Drug Sales/Trafficking	3,543	552	4,095	12.1%		
DUI	877	79	956	2.8%		
Escape	97	1	98	0.3%		
Forgery	180	4	184	0.5%		
Fraud	151	5	156	0.5%		
Identity Theft	246	4	250	0.7%		
Kidnapping	1,031	157	1,188	3.5%		
Manslaughter/Neg. Homicide	747	67	814	2.4%		
Murder	2,991	356	3,347	9.9%		
Other	1,342	69	1,411	4.2%		
Rape/Sexual Assault	473	63	536	1.6%		
Robbery	2,957	133	3,090	9.1%		
Sex Offense	2,720	316	3,036	9.0%		
Theft	537	5	542	1.6%		
Trafficking in Stolen Property	381	5	386	1.1%		
Weapons Offense	1,708	36	1,744	5.2%		
TOTAL	31,381	2,422	33,803	100.0%		
%	92.8%	7.2%		100.0%		
INMATE C	RIMINAL H	ISTORY				

	US Citizens Cr	im. Aliens	TOTAL	<u></u> %
Violent Offenders *	22,501	1,695	24,196	71.6%
· Current	19,137	1,644	20,781	61.5%
· Historical	3,364	51	3,415	10.1%
Non-Violent Offenders	8,880	727	9,607	28.4%
TOTAL	31.381	2.422	33.803	100.0%

^{*} Total Violent Offenders; includes offenders of a non-violent statute who have used a weapon or caused an injury

	US Citizens Ci	rim. Aliens	TOTAL	%
Prior ADCRR Prison Term	16,412	370	16,782	49.6%
First ADCRR Prison Term	14,969	2,052	17,021	50.4%
TOTAL	31,381	2,422	33,803	100.0%

The Arizona Department of Corrections Rehabilitation and Reentry

David Shinn, Director

CORRECTIONS AT A GLANCE



NOVEMBER 2022

This report contains preliminary statistics as of the end of the month. Changes/updates will be posted on the ADCRR website. Please refeto the online reports for the most current data.

For further information, contact:

Arizona Department of Corrections Rehabilitation and Reentry 701 East Jefferson Street Phoenix, Arizona 85034 602-542-5497

https://corrections.az.gov/

This document is available in alternative formats by contacting Central Office Public Access: 602-542-5886

12/8/2022

ADCRR CENSUS

*OP CAP: Operating Capacity Beds = Rated Beds + Temporary Beds

OF CAF. Operating Capacity Beds = Nated Beds + Temporary Beds				
FACILITY	RATED	TEMP	OP CAP*	POP
MALE - STATE				
ASPC-Douglas	1,805	140	1,945	1,240
ASPC-Eyman	4,528	2,174	6,702	5,498
ASPC-Phoenix	552	202	754	672
ASPC-Lewis	5,093	870	5,963	3,185
ASPC-Safford	1,703	160	1,863	1,225
ASPC-Tucson	4,600	516	5,116	4,157
ASPC-Winslow	1,626	0	1,626	817
ASPC-Yuma	4,350	340	4,690	4,167
STATE TOTAL	24,257	4,402	28,659	20,961
PRIVATE TOTAL	10,606	562	11,168	9,710
MALE - TOTAL	34,863	4,964	39,827	30,671
FEMALE - STATE				
ASPC-Douglas	100	0	100	0
ASPC-Lewis	11	0	11	0
ASPC-Perryville	4,214	141	4,355	3,132
FEMALE -TOTAL	4,325	141	4,466	3,132
PRISON TOTAL	39,188	5,105	44,293	33,803
COMMUNITY SUPERVI	SION OFFE	NDERS		5,132
ADCRR TOTAL				38,935

INMATE BED CAPACITY & POPULATION DETAIL

CATEGORY	MALE	FEMALE	TOTAL
Operating Capacity Beds	39,827	4,466	44,293
Inmate Population	30,671	3,132	33,803
Temporary Beds	4,964	141	5,105
Actual Bed Surplus / (Deficit)	4,192	1,193	5,385
Month's Admissions	1,112	174	1,286
Month's Releases	996	151	1,147
Month's Growth	116	23	139

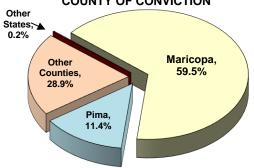
(*Releasees Served an Average of 35 months)

MONTHLY POPULATION CHANGE



Snap-shot of Population on Last Day of Each Month

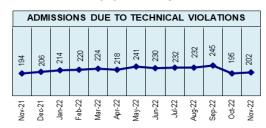
COMMITTED POPULATION BY **COUNTY OF CONVICTION**



ADCRR HAS ADMITTED 6.223 INMATES FY 2023 YEAR TO DATE



ADCRR HAS RELEASED 5,791 INMATES FY 2023 YEAR TO DATE



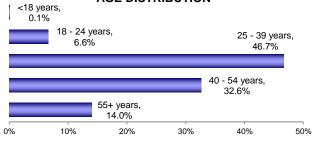
SPECIAL POPULATION GROUPS

SENTENCE TYPE	MALE	FEMALE	TOTAL
Death Row	107	3	110
Minors	17	0	17
Veterans	1,657	19	1,676

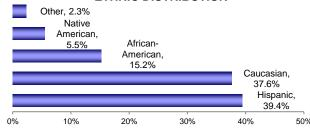
CITIZENSHIP / GENDER DISTRIBUTION

	MALE	FEMALE	TOTAL	%
US Citizens	28,326	3,055	31,381	92.8%
Crim Aliens	2,345	77	2,422	7.2%
TOTAL	30,671	3,132	33,803	100.0%
%	90.7%	9.3%		100.0%

AGE DISTRIBUTION



ETHNIC DISTRIBUTION



TOTAL STAFF ASSAULTED PER 1000 INMATES



Through 11-30-22 ADCRR and Contract Beds**Closed cases only** ■ Assaults ■ Assaults with Injury

TOTAL STAFF ASSAULTED



Through 11-30-22 ADCRR and Contract Beds**Closed cases only** FY Assaults FY Assaults with Injury

ADCRR CONSTITUENT CONTACTS 1,327 ADCRR PERSONNEL ON MILITARY LEAVE ADCRR PERSONNEL ON MILITARY STANDBY

45

54