OCTOBER 2022 OCTOBER 2022

24,762

INMATE PROGRAMS

ADCRR assesses recidivism risk and programming needs during intake. Assessment results, along with sentence structure are used to prioritize inmate programmatic goals and placement.

These figures represent a snapshot in time and do not include inmates who have already completed the programs.

Program Enrollment	Sub-Total	TOTAL
ADCRR Education		3,841
Functional Literacy	1,293	
High School Equivalency	1,444	
Special Education	34	
Career & Technical Education	1,070	
Tablet Based College		429
Addiction Treatment *		705
Sex Offender Treatment		217
Self-Improvement		2,028
Work Programs		17,542
Arizona Correctional Industries		
 Labor Contracts 	906	
 Owned & Operated 	668	
Intergovernmental Agreements	1,185	
Work Incentive Pay Program	14,783	

Total Program Enrollments **

*82.1% of inmates assessed at intake have significant substance abuse histories. **Inmates may be enrolled in more than one program.

INMATE COMMUNITY RESTITUTION

AZ COMMUNITY PROJECTS	This Month	FY YTD
Fire Crew Hours	23,697	89,447
Public Sector Work Crew Hours	47,399	189,019
ADOT Crews Hours	11,280	41,903
AZ CRIME VICTIMS		
Court Ordered Restitution Collected	\$138,673	\$547,204
Victims' Compensation Collected	\$9,247	\$52,060
Victim Notifications of Release	103	282
INMATE HEALTH	SERVICES	
Hospital Admissions		117
Inmates With: HIV166 Active	TB0 Hepatiti	s C5,329
Inmates Requiring Ongoing Ment	al Health Services	6,697

INMATE CONDUCT / INMATE GRIEVANCES

Inmate / Inmate Assaults25		Inmate Grievances	.510
Inmate / Staff Assault12 - ((28	Pending decision)	
Assaults per 1000 Inmates0.35	6 -	(Closed cases only)	

INMATE COMMITMENT OFFENSES

INMATE COMMITMENT OFFENSES					
OFFENSE L	JS Citizens C	rim. Aliens	TOTAL	%	
Arson	150	8	158	0.5%	
Assault	4,511	187	4,698	14.0%	
Auto Theft	1,750	23	1,773	5.3%	
Burglary/Criminal Trespass	1,746	38	1,784	5.3%	
Child/Adult Abuse	258	17	275	0.8%	
Child Molestation	1,166	258	1,424	4.2%	
Criminal Damage	118	4	122	0.4%	
Domestic Violence	131	3	134	0.4%	
Drug Possession (All)	1,560	25	1,585	4.7%	
Marijuana Only	18	1	19	0.1%	
Drug Sales/Trafficking	3,522	541	4,063	12.1%	
DUI	856	77	933	2.8%	
Escape	99	2	101	0.3%	
Forgery	188	4	192	0.6%	
Fraud	146	5	151	0.4%	
Identity Theft	251	4	255	0.8%	
Kidnapping	1,026	162	1,188	3.5%	
Manslaughter/Neg. Homicide	734	65	799	2.4%	
Murder	2,954	357	3,311	9.8%	
Other	1,318	65	1,383	4.1%	
Rape/Sexual Assault	467	63	530	1.6%	
Robbery	2,986	128	3,114	9.3%	
Sex Offense	2,737	317	3,054	9.1%	
Theft	528	6	534	1.6%	
Trafficking in Stolen Property	381	5	386	1.1%	
Weapons Offense	1,667	31	1,698	5.0%	
TOTAL	31,268	2,396	33,664	100.0%	
%	92.9%	7.1%		100.0%	
INMATE CRIMINAL HISTORY					

	US Citizens Crim. Aliens		TOTAL	%
Violent Offenders *	22,455	1,686	24,141	71.7%
· Current	19,100	1,637	20,737	61.6%
· Historical	3,355	49	3,404	10.1%
Non-Violent Offenders	8,813	710	9,523	28.3%
TOTAL	31,268	2,396	33,664	100.0%

^{*} Total Violent Offenders; includes offenders of a non-violent statute who have used a weapon or caused an injury

	US Citizens Crim. Aliens		TOTAL	%
Prior ADCRR Prison Term	16,369	367	16,736	49.7%
First ADCRR Prison Term	14,899	2,029	16,928	50.3%
TOTAL	31,268	2,396	33,664	100.0%

The Arizona Department of Corrections Rehabilitation and Reentry

David Shinn, Director

CORRECTIONS AT A GLANCE



OCTOBER 2022

This report contains preliminary statistics as of the end of the month. Changes/updates will be posted on the ADCRR website. Please refe to the online reports for the most current data.

For further information, contact:

Arizona Department of Corrections Rehabilitation and Reentry 701 East Jefferson Street Phoenix, Arizona 85034 602-542-5497

https://corrections.az.gov/

This document is available in alternative formats by contacting Central Office Public Access: 602-542-5886

11/9/2022

ADCRR CENSUS

*OP CAP: Operating Capacity Beds = Rated Beds + Temporary Beds

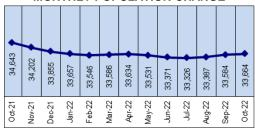
	•			
FACILITY	RATED	TEMP	OP CAP*	POP
MALE - STATE				
ASPC-Douglas	1,805	140	1,945	979
ASPC-Eyman	4,528	2,174	6,702	5,719
ASPC-Phoenix	552	202	754	616
ASPC-Lewis	5,093	870	5,963	3,447
ASPC-Safford	1,703	160	1,863	1,243
ASPC-Tucson	4,600	516	5,116	4,179
ASPC-Winslow	1,626	0	1,626	794
ASPC-Yuma	4,350	340	4,690	4,232
STATE TOTAL	24,257	4,402	28,659	21,209
PRIVATE TOTAL	10,606	562	11,168	9,346
MALE - TOTAL	34,863	4,964	39,827	30,555
FEMALE - STATE				
ASPC-Douglas	100	0	100	0
ASPC-Lewis	11	0	11	0
ASPC-Perryville	4,214	141	4,355	3,109
FEMALE -TOTAL	4,325	141	4,466	3,109
PRISON TOTAL	39,188	5,105	44,293	33,664
COMMUNITY SUPERVISION OFFENDERS				5,129
ADCRR TOTAL				38,793

INMATE BED CAPACITY & POPULATION DETAIL

CATEGORY	MALE	FEMALE	TOTAL
Operating Capacity Beds	39,827	4,466	44,293
Inmate Population	30,555	3,109	33,664
Temporary Beds	4,964	141	5,105
Actual Bed Surplus / (Deficit)	4,308	1,216	5,524
Month's Admissions	1,053	175	1,228
Month's Releases	989	159	1,148
Month's Growth	64	16	80

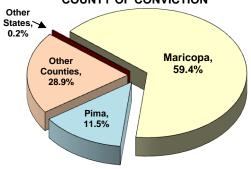
(*Releasees Served an Average of 35 months)

MONTHLY POPULATION CHANGE

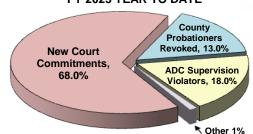


Snap-shot of Population on Last Day of Each Month

COMMITTED POPULATION BY COUNTY OF CONVICTION



ADCRR HAS ADMITTED 4,937 INMATES FY 2023 YEAR TO DATE



ADCRR HAS RELEASED 4,644 INMATES FY 2023 YEAR TO DATE



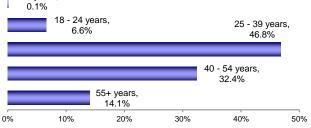
SPECIAL POPULATION GROUPS

SENTENCE TYPE	/PE MALE I		TOTAL	
Death Row	108	3	111	
Minors	22	0	22	
Veterans	1,662	20	1,682	

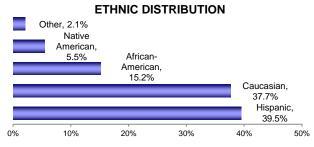
CITIZENSHIP / GENDER DISTRIBUTION

	MALE	FEMALE	TOTAL	%
US Citizens	28,239	3,029	31,268	92.9%
Crim Aliens	2,316	80	2,396	7.1%
TOTAL	30,555	3,109	33,664	100.0%
%	90.8%	9.2%		100.0%

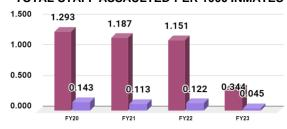
AGE DISTRIBUTION



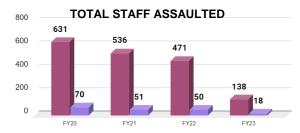
<18 years.



TOTAL STAFF ASSAULTED PER 1000 INMATES



Through 10-31-22 ADCRR and Contract Beds**Closed cases only** ■ Assaults
■ Assaults with Injury



Through 10-31-22 ADCRR and Contract Beds**Closed cases only** FY Assaults FY Assaults with Injury

ADCRR CONSTITUENT CONTACTS 1,434 ADCRR PERSONNEL ON MILITARY LEAVE 55 ADCRR PERSONNEL ON MILITARY STANDBY 69