SEPTEMBER 2022

INMATE PROGRAMS

ADCRR assesses recidivism risk and programming needs during intake. Assessment results, along with sentence structure are used to prioritize inmate programmatic goals and placement.

These figures represent a snapshot in time and do not include inmates who have already completed the programs.

Program Enrollment	Sub-Total	TOTAL
ADCRR Education		3,850
Functional Literacy	1,239	
High School Equivalency	1,515	
Special Education	39	
Career & Technical Education	1,057	
Tablet Based College		441
Addiction Treatment *		536
Sex Offender Treatment		247
Self-Improvement		2,134
Work Programs		17,470
Arizona Correctional Industries		
Labor Contracts	952	
 Owned & Operated 	677	
Intergovernmental Agreements	1,212	
Work Incentive Pay Program	14,629	
Total Program Enrollments **		24,678

*83.1% of inmates assessed at intake have significant substance abuse histories. **Inmates may be enrolled in more than one program.

INMATE CONTRIBUTIONS / REPARATIONS

AZ COMMUNITY LABOR	This Month	FY YTD
Fire Crew Hours	14,037	65,750
Public Sector Work Crew Hours	46,655	141,620
ADOT Crews Hours	9,276	30,623
AZ CRIME VICTIMS		
Court Ordered Restitution Collected	\$146,227	\$408,531
Victims' Compensation Collected	\$16,177	\$42,813
Victim Notifications of Release	34	179
INMATE HEALTH S	ERVICES	
Hospital Admissions		100
Inmates With: HIV204 Active T	B0 Hepatit	is C…4,596
Inmates Requiring Ongoing Mental	Health Services	s6,887

INMATE CONDUCT / INMATE GRIEVANCES

Inmate / Inmate Assaults	25	Inmate Grievances510
Inmate / Staff Assault	14 - (17	Pending decision)
Assaults per 1000 Inmates	.0.417 -	(Closed cases only)

				\ ZUZZ	
INMATE COMMITMENT OFFENSES					
OFFENSE	US Citizens Cr		TOTAL	%	
Arson	156	7	163	0.5%	
Assault	4,518	184	4,702	14.0%	
Auto Theft	1,712	21	1,733	5.2%	
Burglary/Criminal Trespass	1,766	39	1,805	5.4%	
Child/Adult Abuse	264	17	281	0.8%	
Child Molestation	1,171	260	1,431	4.3%	
Criminal Damage	115	6	121	0.4%	
Domestic Violence	129	4	133	0.4%	
Drug Possession (All)	1,553	25	1,578	4.7%	
Marijuana Only	20	1	21	0.1%	
Drug Sales/Trafficking	3,486	523	4,009	11.9%	
DUI	848	78	926	2.8%	
Escape	100	2	102	0.3%	
Forgery	188	3	191	0.6%	
Fraud	146	5	151	0.4%	
Identity Theft	253	4	257	0.8%	
Kidnapping	1,029	160	1,189	3.5%	
Manslaughter/Neg. Homicide	e 728	66	794	2.4%	
Murder	2,944	357	3,301	9.8%	
Other	1,308	65	1,373	4.1%	
Rape/Sexual Assault	467	63	530	1.6%	
Robbery	3,002	127	3,129	9.3%	
Sex Offense	2,729	313	3,042	9.1%	
Theft	539	6	545	1.6%	
Trafficking in Stolen Property	385	5	390	1.2%	
Weapons Offense	1,657	30	1,687	5.0%	
TOTAL	31,213	2,371	33,584	100.0%	
%	92.9%	7.1%		100.0%	
INMATE CRIMINAL HISTORY					
	US Citizens Cr	im. Aliens	TOTAL	%	
Violent Offenders *	22,441	1,684	24,125	71.8%	
· Current	19,090	1,637	20,727	61.7%	
· Historical	3,351	47	3,398	10.1%	
Non-Violent Offenders	8,772	687	9,459	28.2%	
TOTAL	31,213	2,371	33,584	100.0%	
* Total Violent Offenders; inclu have used a weapon or caus		a non-viol	ent statute	e who	
	US Citizens Cr	im. Aliens	TOTAL	%	
Prior ADCRR Prison Term	16.364	366	16,730	49.8%	

SEPTEMBER 2022

				,.
Prior ADCRR Prison Term	16,364	366	16,730	49.8%
First ADCRR Prison Term	14,849	2,005	16,854	50.2%
TOTAL	31,213	2,371	33,584	100.0%

The Arizona Department of Corrections Rehabilitation and Reentry

David Shinn, Director

CORRECTIONS AT A GLANCE



SEPTEMBER 2022

This report contains preliminary statistics as of the end of the month. Changes/updates will be posted on the ADCRR website. Please refe to the online reports for the most current data.

For further information, contact:

Arizona Department of Corrections Rehabilitation and Reentry 701 East Jefferson Street Phoenix, Arizona 85034 602-542-5497 https://corrections.az.gov/

This document is available in alternative formats by contacting Central Office Public Access at: 602-542-5886

CORRECTIONS AT A GLANCE

ARIZONA DEPARTMENT OF CORRECTIONS REHABILITATION & REENTRY

SEPTEMBER 2022

ADCRR CENSUS

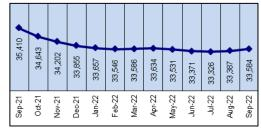
*OP CAP: Operating Capacity Beds = Rated Beds + Temporary Beds

OP CAP: Operating Capa	City Beas = 1	Rated Beds	+ remporary i	seas
FACILITY	RATED	TEMP	OP CAP*	POP
MALE - STATE				
ASPC-Douglas	1,805	140	1,945	1,166
ASPC-Eyman	4,528	2,174	6,702	5,797
ASPC-Phoenix	552	202	754	679
ASPC-Lewis	5,093	870	5,963	3,879
ASPC-Safford	1,703	160	1,863	1,127
ASPC-Tucson	4,600	516	5,116	4,193
ASPC-Winslow	1,626	0	1,626	795
ASPC-Yuma	4,350	340	4,690	4,075
STATE TOTAL	24,257	4,402	28,659	21,711
PRIVATE TOTAL	10,606	562	11,168	8,780
MALE - TOTAL	34,863	4,964	39,827	30,491
FEMALE - STATE				
ASPC-Douglas	100	0	100	0
ASPC-Lewis	11	0	11	0
ASPC-Perryville	4,214	141	4,355	3,093
FEMALE -TOTAL	4,325	141	4,466	3,093
PRISON TOTAL	39,188	5,105	44,293	33,584
COMMUNITY SUPERVIS		NDERS		5,115
ADCRR TOTAL				38,699
INMATE BED CAPACITY & POPULATION DETAIL				
CATEGORY		MALE	FEMALE	TOTAL
Operating Capacity Beds		39,827	4,466	44,293
Inmate Population		30,491	3,093	33,584
Temperary Dede		4 06 4	1 1 1	E 10E

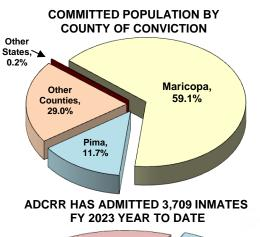
Temporary Beds	4,964	141	5,105
Actual Bed Surplus / (Deficit)	4,372	1,232	5,604
Month's Admissions	1,154	204	1,358
Month's Releases	1,024	137	1,161
Month's Growth	130	67	197

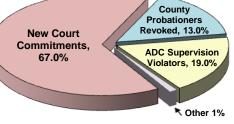
(*Releasees Served an Average of 36 months)

MONTHLY POPULATION CHANGE



Snap-shot of Population on Last Day of Each Month

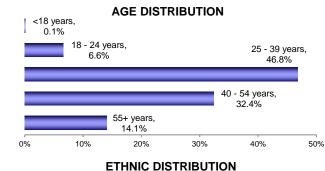


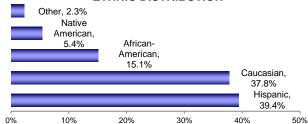


ADCRR HAS RELEASED 3,496 INMATES FY 2023 YEAR TO DATE



SPECIAL POPULATION GROUPS				
/PE	MALE	FEMALE	TOTAL	
	108	3	111	
	27	0	27	
	1,683	19	1,702	
CITIZENSHIP / GENDER DISTRIBUTION				
MALE	FEMALE	TOTAL	%	
28,199	3,014	31,213	92.9%	
2,292	79	2,371	7.1%	
30,491	3,093	33,584	100.0%	
90.8%	9.2%		100.0%	
	7PE IZENSHIP / G MALE 28,199 2,292 30,491	YPE MALE 108 27 1,683 27 1,683 27 IZENSHIP / GENDER DIS DIS MALE FEMALE 28,199 3,014 2,292 79 30,491 3,093	MALE FEMALE 108 3 27 0 1,683 19 IZENSHIP/GENDER DISTRIBUTION MALE FEMALE 28,199 3,014 2,292 79 30,491 3,093	





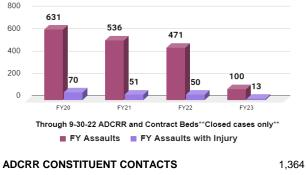
TOTAL STAFF ASSAULTED PER 1000 INMATES



Through 9-30-22 ADCRR and Contract Beds**Closed cases only**

Assaults Assaults with Injury

TOTAL STAFF ASSAULTED



ADCRR PERSONNEL ON MILITARY LEAVE	56
ADCRR PERSONNEL ON MILITARY STANDBY	68