MARCH 2023 MARCH 2023

INMATE PROGRAMS

ADCRR assesses recidivism risk and programming needs during intake. Assessment results, along with sentence structure are used to prioritize inmate programmatic goals and placement.

These figures represent a snapshot in time and do not include inmates who have already completed the programs.

Program Enrollment	Sub-Total	TOTAL
ADCRR Education		3,971
Functional Literacy	1,411	
High School Equivalency	1,399	
Special Education	37	
Career & Technical Education	1,124	
Tablet Based College		656
Addiction Treatment *		779
Sex Offender Treatment		191
Self-Improvement		2,752
Work Programs		17,977
Arizona Correctional Industries		
 Labor Contracts 	758	
 Owned & Operated 	657	
Intergovernmental Agreements	1,235	
Work Incentive Pay Program	15,327	
Total Program Enrollments **	•	26,326

Total Program Enrollments

*79.9% of inmates assessed at intake have significant substance abuse histories. **Inmates may be enrolled in more than one program.

INMATE COMMUNITY RESTITUTION

AZ COMMUNITY PROJECTS	This Month	FY YTD		
Fire Crew Hours	8,388	160,932		
Public Sector Work Crew Hours	82,755	545,662		
ADOT Crews Hours	11,293	94,515		
AZ CRIME VICTIMS				
Court Ordered Restitution Collected	\$153,324	\$1,289,289		
Victims' Compensation Collected	\$13,782	\$96,186		
Victim Notifications of Release	108	723		
INMATE HEALTH S	ERVICES			
Hospital Admissions		141		
Inmates With: HIV262 Active T	B1 Hepat	itis C…5,711		
Inmates Requiring Ongoing Mental	Health Service	s5,936		

INMATE CONDUCT / INMATE GRIEVANCES

Inmate / Inmate Assaults24	Inmate Grievances601
Inmate / Staff Assault12 -	(23 Pending decision)
Assaults per 1000 Inmates0.353	3 - (Closed cases only)

INMATE COMMITMENT OFFENSES

INMATE COMMITMENT OFFENSES					
OFFENSE U	JS Citizens Ci	rim. Aliens	TOTAL	%	
Arson	150	9	159	0.5%	
Assault	4,531	197	4,728	13.9%	
Auto Theft	1,728	26	1,754	5.2%	
Burglary/Criminal Trespass	1,722	39	1,761	5.2%	
Child/Adult Abuse	272	16	288	0.8%	
Child Molestation	1,140	263	1,403	4.1%	
Criminal Damage	117	4	121	0.4%	
Domestic Violence	145	2	147	0.4%	
Drug Possession (All)	1,605	22	1,627	4.8%	
Marijuana Only	16	1	17	0.0%	
Drug Sales/Trafficking	3,630	579	4,209	12.4%	
DUI	902	79	981	2.9%	
Escape	93	1	94	0.3%	
Forgery	157	3	160	0.5%	
Fraud	154	6	160	0.5%	
Identity Theft	221	4	225	0.7%	
Kidnapping	1,012	153	1,165	3.4%	
Manslaughter/Neg. Homicide	779	63	842	2.5%	
Murder	2,982	354	3,336	9.8%	
Other	1,403	65	1,468	4.3%	
Rape/Sexual Assault	478	63	541	1.6%	
Robbery	2,893	133	3,026	8.9%	
Sex Offense	2,741	321	3,062	9.0%	
Theft	516	6	522	1.5%	
Trafficking in Stolen Property	350	4	354	1.0%	
Weapons Offense	1,833	34	1,867	5.5%	
TOTAL	31,570	2,447	34,017	100.0%	
%	92.8%	7.2%		100.0%	
INMATE CRIMINAL HISTORY					

INMATE CRIMINAL HISTORY

	US Citizens Cr	im. Aliens	TOTAL	%
Violent Offenders *	22,697	1,707	24,404	71.7%
· Current	19,374	1,654	21,028	61.8%
· Historical	3,323	53	3,376	9.9%
Non-Violent Offenders	8,873	740	9,613	28.3%
TOTAL	31,570	2,447	34,017	100.0%

^{*} Total Violent Offenders; includes offenders of a non-violent statute who have used a weapon or caused an injury

	US Citizens C	rim. Aliens	TOTAL	%
Prior ADCRR Prison Term	16,473	368	16,841	49.5%
First ADCRR Prison Term	15,097	2,079	17,176	50.5%
TOTAL	31,570	2,447	34,017	100.0%

The Arizona Department of Corrections Rehabilitation and Reentry

Ryan Thornell, Ph.D. **Director**

CORRECTIONS **GLANCE**



MARCH 2023

This report contains preliminary statistics as of the end of the month. Changes/updates will be posted on the ADCRR website. Please refe to the online reports for the most current data.

For further information, contact:

Arizona Department of Corrections Rehabilitation and Reentry 701 East Jefferson Street Phoenix, Arizona 85034 602-542-5497

https://corrections.az.gov

This document is available in alternative formats by contacting Central Office Public Access: 602-542-5886

4/10/2023

ADCRR CENSUS

*OP CAP: Operating Capacity Beds = Rated Beds + Temporary Beds

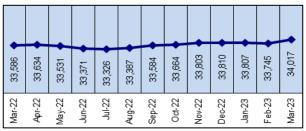
FACILITY	RATED	TEMP	OP CAP*	POP
MALE - STATE				
ASPC-Douglas	1,805	140	1,945	1,255
ASPC-Eyman	4,493	2,139	6,632	5,070
ASPC-Phoenix	552	202	754	648
ASPC-Lewis	5,093	870	5,963	3,129
ASPC-Safford	1,703	160	1,863	1,547
ASPC-Tucson	4,600	516	5,116	4,333
ASPC-Winslow	1,626	0	1,626	867
ASPC-Yuma	4,350	340	4,690	4,154
STATE TOTAL	24,222	4,367	28,589	21,003
PRIVATE TOTAL	10,606	562	11,168	9,879
MALE - TOTAL	34,828	4,929	39,757	30,882
FEMALE - STATE				
ASPC-Douglas	100	0	100	0
ASPC-Lewis	11	0	11	0
ASPC-Perryville	4,214	141	4,355	3,135
FEMALE -TOTAL	4,325	141	4,466	3,135
PRISON TOTAL	39,153	5,070	44,223	34,017
COMMUNITY SUPERVISION OFFENDERS				4,801
ADCRR TOTAL			•	38,818

INMATE BED CAPACITY & POPULATION DETAIL

CATEGORY	MALE	FEMALE	TOTAL
Operating Capacity Beds	39,757	4,466	44,223
Inmate Population	30,882	3,135	34,017
Temporary Beds	4,929	141	5,070
Actual Bed Surplus / (Deficit)	3,946	1,190	5,136
Month's Admissions	1,322	219	1,541
Month's Releases	1,077	192	1,269
Month's Growth	245	27	272

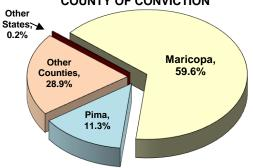
(*Releasees Served an Average of 34 months)

MONTHLY POPULATION CHANGE

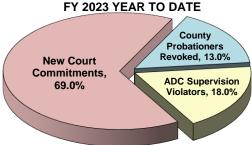


Snap-shot of Population on Last Day of Each Month

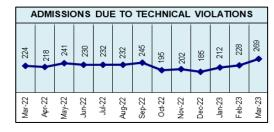
COMMITTED POPULATION BY COUNTY OF CONVICTION



ADCRR HAS ADMITTED 11,252 INMATES



ADCRR HAS RELEASED 10,606 INMATES FY 2023 YEAR TO DATE



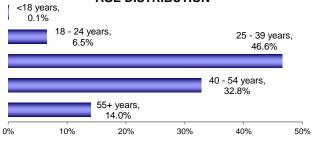
SPECIAL POPULATION GROUPS

SENTENCE TYPE	MALE	FEMALE	TOTAL
Death Row	106	3	109
Minors	23	0	23
Veterans	1,617	21	1,638

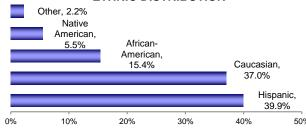
CITIZENSHIP / GENDER DISTRIBUTION

	MALE	FEMALE	TOTAL	%
US Citizens	28,507	3,063	31,570	92.8%
Crim Aliens	2,375	72	2,447	7.2%
TOTAL	30,882	3,135	34,017	100.0%
%	90.8%	9.2%		100.0%

AGE DISTRIBUTION



ETHNIC DISTRIBUTION



TOTAL STAFF ASSAULTED PER 1000 INMATES



Through 3-31-23 ADCRR and Contract Beds**Closed cases only**

Assaults Assaults with Injury

TOTAL STAFF ASSAULTED 600 631 600 400 200 70 51 50 28

Through 3-31-23 ADCRR and Contract Beds^{**}Closed cases only^{**}

■ FY Assaults ■ FY Assaults with Injury

FY22

FY21

ADCRR CONSTITUENT CONTACTS	1,475
ADCRR PERSONNEL ON MILITARY LEAVE	55
ADCRR PERSONNEL ON MILITARY STANDBY	28